



October 13, 2021 KYOCERA Document Solutions Inc.

© 2021 KYOCERA Document Solutions Inc.

- History of Revisions-

Date	Version	Detail	
2021-04-01	0.72	First release	
2021-04-14	0.74	Modified for corresponding ORs.	
2021-08-24	0.75	Modified for corresponding ORs.	
2021-10-04	1.00	Update the version.	

Table of Contents

1. S	TIr	ntroduction	1
1.1.	ST R	eference1	
1.2.	TOE	Reference1	
1.3.	TOE	Overview2	
1.3	3.1.	TOE Type2	
1.3	3.2.	TOE Usage2	
1.3	3.3.	Required Non-TOE Hardware, Software and Firmware3	
1.3	3.4.	Major Security Features of TOE4	
1.4.	TOE	Description4	
1.4	ł.1.	Physical Configuration of TOE4	
1.4	1.2.	Logical Configuration of TOE7	
1.4	1.3.	Functionality Excluded from the Evaluated Configuration10	
1.4	1.4.	Guidance10	
2. C	Conf	formance Claim12	2
2.1.	сс с	Conformance Claim	
2.2.	PP C	Conformance Claims	
2.3.	Pack	age Conformance Claims12	
2.4.	Con	formance Rationale12	
3. S	ecu	rity Problem Definitions14	4
3.1.	TOE	user	
3.2.	Asse	ets	
3.2	2.1.	User Data14	
3.2	2.2.	TSF Data14	
3.3.	Thre	eats to TOE Assets	
3.4.	Orga	anizational Security Policies for the TOE	
3.5.	Assu	Imptions	
4. S	ecu	rity Objectives19	9
4.1.	Secu	urity Objectives for the TOE19	
4.2.	Secu	urity Objectives for the Operation Environment20	

4.3.	Secu	rity Objectives rationale	21
5.	Exte	nded Components Definition	.24
5.1.	FAU_	_STG_EXT Extended: External Audit Trail Storages	24
5.2.	FCS_	_CKM_EXT Extended: Cryptographic Key Management	25
5.3.	FCS_	_IPSEC_EXT Extended: IPsec selected	26
5.4.	FCS_	KDF_EXT Extended: Cryptographic Key Derivation	28
5.5.	FCS_	KYC_EXT Extended: Cryptographic Operation (Key Chaining)	29
5.6.	FCS_	_RBG_EXT Extended: Cryptographic Operation (Random Bit Generation)	30
5.7.	FDP_	_DSK_EXT Extended: Protection of Data on Disk	31
5.8.	FDP_	_FXS_EXT Extended: Fax Separation	32
5.9.	FIA_	PMG_EXT Extended: Password Management	33
5.10	. FIA_	PSK_EXT Extended: Pre-Shared Key Composition	34
5.11	. FPT_	_KYP_EXT Extended: Protection of Key and Key Material	35
5.12	. FPT_	SKP_EXT Extended: Protection of TSF Data	36
5.13	. FPT_	_TST_EXT Extended: TSF testing	37
5.14	. FPT_	_TUD_EXT Extended: Trusted Update	38
6. 3	Secu	rity Requirements	.40
		Irity Requirements	
6.1.			40
6.1. 6.	TOE	Security Functional Requirements.	40 40
6.1. 6. 6.	TOE 1.1.	Security Functional Requirements Class FAU: Security Audit	40 40 41
6.1. 6. 6. 6.	TOE 1.1. 1.2.	Security Functional Requirements Class FAU: Security Audit Class FCS: Cryptographic Support	40 40 41 47
6.1. 6. 6. 6. 6.	TOE 1.1. 1.2. 1.3.	Security Functional Requirements. Class FAU: Security Audit Class FCS: Cryptographic Support Class FDP: User Data Protection	40 40 41 47 51
6.1. 6. 6. 6. 6.	TOE 1.1. 1.2. 1.3. 1.4.	Security Functional Requirements. Class FAU: Security Audit Class FCS: Cryptographic Support Class FDP: User Data Protection Class FIA: Identification and Authentication	40 40 41 47 51 55
6.1. 6. 6. 6. 6. 6.	TOE 1.1. 1.2. 1.3. 1.4. 1.5.	Security Functional Requirements. Class FAU: Security Audit Class FCS: Cryptographic Support Class FDP: User Data Protection Class FIA: Identification and Authentication Class FMT: Security Management	40 40 41 47 51 55 59
6.1. 6. 6. 6. 6. 6. 6.	TOE 1.1. 1.2. 1.3. 1.4. 1.5. 1.6.	Security Functional Requirements. Class FAU: Security Audit Class FCS: Cryptographic Support Class FDP: User Data Protection Class FIA: Identification and Authentication Class FMT: Security Management Class FPT: TSF Protection	40 40 41 47 51 55 59 61
6.1. 6. 6. 6. 6. 6. 6. 6.	TOE 1.1. 1.2. 1.3. 1.4. 1.5. 1.6. 1.7.	Security Functional Requirements. Class FAU: Security Audit Class FCS: Cryptographic Support Class FDP: User Data Protection Class FIA: Identification and Authentication Class FMT: Security Management Class FPT: TSF Protection Class FTA: TOE Access	40 40 41 51 55 59 61 61
6.1. 6. 6. 6. 6. 6. 6. 6. 6.	TOE 1.1. 1.2. 1.3. 1.4. 1.5. 1.6. 1.7. 1.8.	Security Functional Requirements. Class FAU: Security Audit Class FCS: Cryptographic Support Class FDP: User Data Protection Class FIA: Identification and Authentication Class FMT: Security Management Class FPT: TSF Protection Class FTA: TOE Access Class FTP: High Trusted Path/Channel	40 41 47 51 55 59 61 61 64
6.1. 6. 6. 6. 6. 6. 6. 6. 6. 6.	TOE 1.1. 1.2. 1.3. 1.4. 1.5. 1.6. 1.7. 1.8. 1.9.	Security Functional Requirements. Class FAU: Security Audit. Class FCS: Cryptographic Support. Class FDP: User Data Protection. Class FIA: Identification and Authentication . Class FMT: Security Management . Class FMT: Security Management . Class FPT: TSF Protection Class FTA: TOE Access Class FTA: TOE Access Class FTP: High Trusted Path/Channel Class FPT: Protection of the TSF Class FCS: Cryptographic support	40 41 47 51 55 61 61 64 64
6.1. 6. 6. 6. 6. 6. 6. 6. 6. 6. 6.	TOE 1.1. 1.2. 1.3. 1.4. 1.5. 1.6. 1.7. 1.8. 1.9. 1.10. 1.11.	Security Functional Requirements. Class FAU: Security Audit. Class FCS: Cryptographic Support. Class FDP: User Data Protection. Class FIA: Identification and Authentication. Class FMT: Security Management. Class FMT: Security Management. Class FPT: TSF Protection. Class FTA: TOE Access. Class FTA: TOE Access. Class FTP: High Trusted Path/Channel. Class FPT: Protection of the TSF. Class FCS: Cryptographic support.	40 41 47 51 55 61 61 64 64 65
6.1. 6. 6. 6. 6. 6. 6. 6. 6. 6. 6. 6.	TOE 1.1. 1.2. 1.3. 1.4. 1.5. 1.6. 1.7. 1.8. 1.9. 1.10. 1.11. 1.12.	Security Functional Requirements. Class FAU: Security Audit. Class FCS: Cryptographic Support. Class FDP: User Data Protection. Class FIA: Identification and Authentication Class FMT: Security Management. Class FMT: Security Management. Class FPT: TSF Protection. Class FTA: TOE Access. Class FTA: TOE Access. Class FTP: High Trusted Path/Channel. Class FPT: Protection of the TSF. Class FCS: Cryptographic support. Class FDP: User data protection.	40 41 47 51 55 61 61 64 64 65 66
6.1. 6. 6. 6. 6. 6. 6. 6. 6. 6. 6. 6. 6.	TOE 1.1. 1.2. 1.3. 1.4. 1.5. 1.6. 1.7. 1.8. 1.9. 1.10. 1.11. 1.12. 1.13.	Security Functional Requirements. Class FAU: Security Audit Class FCS: Cryptographic Support. Class FDP: User Data Protection Class FIA: Identification and Authentication Class FMT: Security Management Class FMT: Security Management Class FPT: TSF Protection Class FTA: TOE Access Class FTA: TOE Access Class FTP: High Trusted Path/Channel Class FPT: Protection of the TSF Class FCS: Cryptographic support Class FDP: User data protection Class FCS: Cryptographic support	40 41 47 51 55 61 61 64 65 66 67
6.1. 6. 6. 6. 6. 6. 6. 6. 6. 6. 6. 6. 6. 6.	TOE 1.1. 1.2. 1.3. 1.4. 1.5. 1.6. 1.7. 1.8. 1.9. 1.10. 1.11. 1.12. 1.13. 1.14.	Security Functional Requirements. Class FAU: Security Audit. Class FCS: Cryptographic Support. Class FDP: User Data Protection. Class FIA: Identification and Authentication Class FIA: Identification and Authentication. Class FMT: Security Management Class FPT: TSF Protection. Class FTA: TOE Access. Class FTA: TOE Access. Class FTP: High Trusted Path/Channel. Class FPT: Protection of the TSF. Class FCS: Cryptographic support. Class FCS: Cryptographic support. Class FCS: Cryptographic support. Class FCS: Cryptographic support. Class FCS: Cryptographic support.	40 41 47 51 55 61 61 64 65 66 67 70

6.1	17.	Class FCS: Cryptographic support7	2
6.2.	TOE	Security Assurance Requirement7	4
6.3.	Secu	urity Requirements Rationale7	4
6.3	8.1.	Dependency Relationship of the TOE Security Functional Requirements7	′5
6.3	8.2.	Security Assurance Requirements Rationale7	7
7. T	ΌE	Summary Specification	78
7.1.	User	r Management Function7	'9
7.2.	Data	a Access Control Function	31
7.3.	Job /	Authorization Function	3
7.4.	HDD) Encryption Function	4
7.5.	Over	rwrite-Erase Function	6
7.6.	Audi	it Log Function	6
7.7.	Secu	urity Management Function	8
7.8.	Trust	ted operation9	0
7.9.	Netv	work Protection Function9	1
7.10.	PSTN	N Fax-Network Separation9	13
		iations From Allowed Cryptographic Standards9	
8. A	cro	onyms and Terminology	95
8.1.	Defi	nition of terms9	15
8.2.	Defi	nition of acronyms9	17

List of Figures

Figure 1-1	Common usage in the offices	.3
Figure 1-2	Physical Configuration of TOE	.5
Figure 1-3	Logical Configuration of TOE	.7

List of Tables

Table 1-1	MFP products and their HDD configurations	6
Table 1-2	Delivery method for each TOE components	6
Table 1-3	Guidance that comprises TOE	11
Table 3-1	TOE User	14
Table 3-2	User Data	14
Table 3-3	TSF Data	15
Table 3-4	TSF Data to be targeted by the TOE	15
Table 3-5	Threats	17
Table 3-6	Organizational Security Policies for the TOE	17
Table 3-7	Assumptions for the TOE	18
Table 4-1	Security objectives for the operational environment	19
Table 4-2	Security objectives for the operational environment	20
Table 4-3	Security objectives rationale	21
Table 6-1	Auditable data requirements	40
Table 6-2	D.USER.DOC Access Control SFP	48
Table 6-3	D.USER.JOB Access Control SFP	49
Table 6-4	Management of security attributes	56
Table 6-5	Operation of TSF data	58
Table 6-6	Operation of TSF data	58
Table 6-7	Cryptographic hashing setvices	72
Table 6-8	TOE Security Assurance Requirements	74
Table 6-9	The dependency of the TOE Security Functional Requirements	75
Table 7-1	TOE security functions and security functional requirements	78
Table 7-2	Access Control Rules for Data Access Control Functions	81
Table 7-3	Access Control Rules for Job Authorization Function	83
Table 7-4	Encryption Algorithm for Key Derivation	84
Table 7-5	Auditable Events and Audit Data	86
Table 7-6	Trusted channel communications provided by the TOE	88
Table 7-6	Operation of TSF Data by Device Administrators	89
Table 7-7	Operaion of TSF Data by Normal Users	89
Table 7-8	Trusted channel communications provided by the TOE	92
Table 7-9	Trusted channel communications provided by the TOE	92
Table 8-1	Definitions of terms used in this ST	95
Table 8-2	Definitions of acronyms used in this ST	97

1. ST Introduction

1.1. ST Reference

ST Title	TASKalfa 3554ci, TASKalfa 2554ci Series with Hard Disk, FAX System and
	Data Security Kit
Security Target	

	iounty hanget	
ST	Version	1.00
Da	ate	October 13, 2021
Αι	uthor	KYOCERA Document Solutions Inc.

1.2. TOE Reference TOE Title :	TASKalfa 3554ci, TASKalfa 2554ci, TASKalfa 3554ciG, TASKalfa 2554ciG (KYOCERA), CS 3554ci, CS 2554ci(Copystar), 3508ci, 2508ci(TA Triumph- Adler/UTAX), with Hard Disk, FAX System and Data Security Kit			
	 Remarks : The models with Hard Disk, FAX System and Data Security Kit are the products that comprise the models such as TASKalfa 3554ci, TASKalfa 2554ci, TASKalfa 3554ciG, TASKalfa 2554ciG, CS 3554ci, CS 2554ci, 3508ci, 2508ci and the following additional options: Data Security Kit Option (Data Security Kit 10) Hard Disk Option (HD-15) FAX Option (FAX System 12) 			
TOE Version:	System: 2XD_S000.002.266FAX: 3R2_5100.003.012			
Developer :	KYOCERA Document Solutions Inc.			
Applicable MFP :	KYOCERA TASKalfa 3554ci, KYOCERA TASKalfa 2554ci, KYOCERA TASKalfa 3554ciG, KYOCERA TASKalfa 2554ciG, Copystar CS 3554ci, Copystar CS 2554ci, TA Triumph-Adler 3508ci, TA Triumph-Adler 2508ci, UTAX 3508ci, UTAX 2508ci			

This TOE is identified by a combination of the respective MFP titles as listed in the TOE title and

^{© 2021} KYOCERA Document Solutions Inc.

each version of the two kinds of firmwares, which is installed on the above-described TOE. There are multiple MFP titles as listed above, however the MFP components are all the same. The only differences are print speed and sales destinations.

1.3. TOE Overview

1.3.1. TOE Type

The TOE defined in this ST is a Multi-Function Printer (MFP) manufactured by KYOCERA Document Solutions Inc., namely, "TASKalfa 3554ci, TASKalfa 2554ci, TASKalfa 3554ciG, TASKalfa 2554ciG, CS 3554ci, CS 2554ci, 3508ci, 2508ci", each of which includes mainly Copy function, Scan function, Print function, FAX function and Box function. As for the HDD, there are two HDD configurations depending on the sales area. One is equiped with HDD as standard and the other does is not equipped with an HDD. In the case the device is not equipped with an HDD, the optional HD-15 must be installed on the device to be available (Refer Section 1.4.1). As for the FAX function, optional FAX System 12 must be installed on the device to be available. As for the IPsec, optional Data Security Kit 10 must be installed on the device to be available.

1.3.2. TOE Usage

This TOE can perform copying (duplication), printing (paper output), sending (electronization) and storing (accumulation) of various documents handled by users. The TOE is located in a common office environment and is not only used as a standalone but also connected to LAN for the use in the network environment. In the network environment, the TOE is assumed to be used by connecting to a server and a client PC on the internal network protected from unauthorized access on the external network by firewall. In this user environment, the above-mentioned operational functions can be performed through operations on the operation panel or from the client PCs on the network connection.

Figure 1-1 shows a normal user environment.

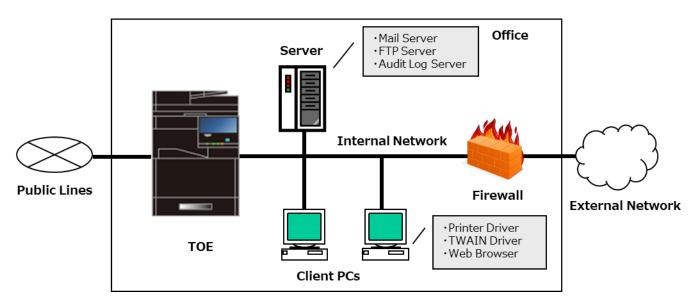


Figure 1-1 Common usage in the offices

• Internal Network :

The network environment inside the office protected from unauthorized access on the external network by firewall.

• Client PC:

It is connected to the MFP via the internal network. The common functions of the MFP can be available upon receipt of a user instruction.

Client PC needs the following:

- Printer Driver
- TWAIN Driver
- Web Browser
- Server:

It is used when sending the documents in the MFP. The following servers are needed.

- Mail Server
- FTP Server
- Audit Log Server

• Public Line(PSTN):

A public line is needed when sending and receiving the documents in the MFP by the FAX.

1.3.3. Required Non-TOE Hardware, Software and Firmware

Required Non-TOE Hardware, Software and Firmware name is as follows.

- Client PCs : IPsec(IKEv1) should be available.
 - Printer Driver : KX Driver
 - TWAIN Driver : Kyocera TWAIN Driver
 - Web Browser : Microsoft Internet Explorer 11.0
- Mail Server : IPsec(IKEv1) should be available.
- FTP Server : IPsec(IKEv1) should be available.
- Audit Log Server(syslog server) : IPsec(IKEv1) should be available.
- Cryptographic module : Kyocera MFP Cryptographic Module(A) should be available.
 - Hardware version : 2.1.10
 - CAVP Validation Number : C1892
- Cryptographic module for FDE : Kyocera MFP Cryptographic Module(A) FDE should be available.
 - Hardware version : 2.3
 - CAVP Validation Number : C1933

1.3.4. Major Security Features of TOE

The TOE can perform copying, printing, sending scanned data, FAX (send/receive) and Box storage of various documents handled by users. To prevent alteration and leaks of these documents, the TOE has functions to identify and to authenticate users, to control access to image data or functions, to encrypt image data, to overwrite-erase the residual image data, to generate and to refer audit logs, to allow only authorized users to make security function related settings, to perform the TOE self-test, and to protect the network.

1.4. TOE Description

1.4.1. Physical Configuration of TOE

The conceptual figure of physical configuration of the TOE is shown in Figure 1-2.

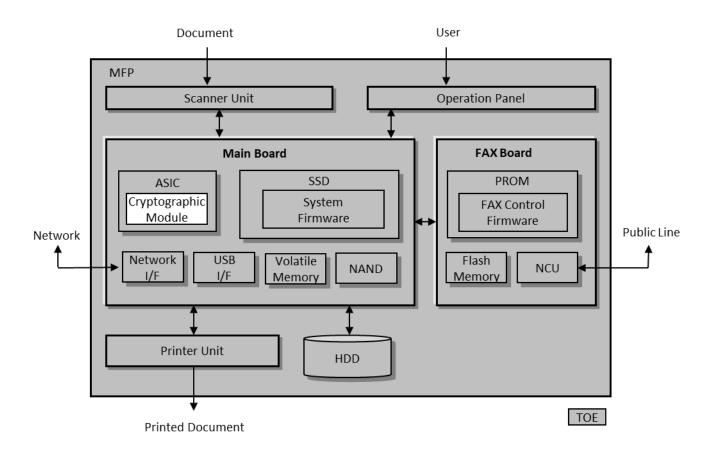


Figure 1-2 Physical Configuration of TOE

The TOE consists of an Operation Panel, a Scanner Unit, a Printer Unit, a Main Board, a FAX Board, HDD and SSD hardware, and firmwares.

The Operation Panel is the hardware that displays status and results upon receipt of input by the TOE user. The Scanner Unit and the Printer Unit are the hardware that input document into MFP and output as printed material.

A Main Board is the circuit board to control entire TOE. A system firmware is installed on a SSD, which is positioned on the Main Board. The Main Board has a Network Interface and a USB Interface.

The ASIC on the Main Board is installed with a cryptographic module to perform the HDD encryption function and Overwrite-Erase function(See below). A FIPS 140-2 certified cryptographic module, key derivation and entropy are provided by this cryptographic module in TOE environment.

A FAX control firmware that controls FAX communication is installed on the PROM, which is positioned on the FAX Board. Additionally, a FAX Board has a NCU as an interface.

As for memory mediums, a NAND that stores device settings, a Volatile Memory that is used as working area and a SSD for the system firmware installation are positioned on the Main Board. A

^{© 2021} KYOCERA Document Solutions Inc.

Flash Memory that stores FAX receive/send image, and a PROM for the FAX control firmware installation are positioned on the FAX Board. A HDD that stores image data and job data, is connected to the Main Board. Any of the above memory mediums are not removable. Only the FAX receive/send image is stored in the Flash Memory. Image data handled by other basic functions is stored in the HDD. However, image data is not stored in the SSD.

There are two kinds of HDD configurations on the MFP products depending on the sales area. One is equipped with HDD as standard and the other is not equipped with an HDD.

MFP product name	Sales Area	HDD Configuration
CS 3554ci, CS 2554ci	-	Installed as standard
TASKalfa 3554ci, TASKalfa 2554ci	North America	Installed as standard
	Other Area	Not installed
TASKalfa 3554ciG, TASKalfa 2554ciG,	-	Not installed
3508ci, 2508ci		

 Table 1-1
 MFP products and their HDD configurations

The delivery method for each TOE components is as follows. Guidance is also a part of TOE.

Table 1-2	Delivery method for each TOE components
-----------	---

TOE Configuration	Form	Delivery Method	Identification Information
MFP Device (with HDD	MFP Device	Courier	MFP product name described
installed as standard)			in Table 1-1 MFP products
			and their HDD configurations
			and firmware version
			information described in TOE
			Reference + Mass storage
			device: HDD 320GB
MFP Device (without	MFP Device	Courier	MFP product name described
HDD)			in Table 1-1 MFP products
			and their HDD configurations
			and firmware version
			information described in TOE
			Reference + Mass storage
			device: Not installed
Hard Disk	HDD hardware	Courier	HD-15
* If option installation is			

required.			
Fax	FAX Board	Courier	FAX System 12
Guidance		Included in the box of the MFP device.	Name and version described in Table 1-3.

* Firmware is preinstalled in the MFP

1.4.2. Logical Configuration of TOE

The conceptual figure of logical configuration of the TOE is shown in Figure 1-3.

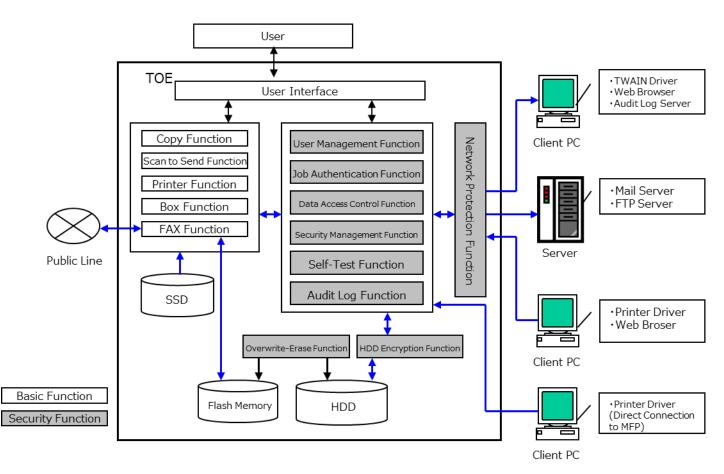


Figure 1-3 Logical Configuration of TOE

1.4.2.1. Basic Functions provided by TOE The TOE provides the following basic functions.

• Copy Function

A function that reads image data from the Scanner of the TOE and outputs from the Printer Unit of the TOE by inputting or operating from the Operation Panel by normal users. (Execute a Copy job)

• Scan to Send Function

A function that sends image data to client PCs or servers connected via LAN by inputting or operating from the Operation Panel and the TWAIN Driver of Client PCs by general users. The following types of send functions are available. (Execute a Scan to Send job)

- FTP send (FTP Server)
- E-mail send (Mail Server)
- TWAIN send (TWAIN Driver)

Print Function

A function that outputs received image data from the Printer Unit of the TOE by printing instructions from Client PCs connected over LAN or a local port to MFP by normal users. The printing instructions are given from the printer driver installed on Client PCs. The function also supports printing from a USB Memory connected to the local port. (Execute a Print job)

• Fax Function

A function that sends and receives documents by FAX via public line. As for FAX Send, the scanned image data will be sent by FAX to outside. Whereas for FAX Reception, the received image data will be outputted from the Print Unit of the TOE, and then forwarded to outside. (Execute a FAX Send job)

Box Function

A function that stores image data in the HDD, reads image data from the HDD and then sends it or print it by normal users. Image data can also be moved or joined inside the box. However, image data sent or received by the FAX function can be stored in a Flash Memory. (Execute a Box Storage job, a Box Send job and a Box Print job)

Inputted image data is stored in the HDD by inputting/operating by normal users from the Operation Panel or the Client PCs connected over LAN or directly connected with MFP. In addition, image data transmitted/received by using the FAX function is stored in the Flash Memory. Stored image data can be outputted from the Print Unit of the TOE or sent to a server such as a Client PC, a mail server and other faxes over public line. Stored image data can also be deleted. When inputting from Client PCs, printer driver is used, and when operating from Client PCs, web browser is used. The following types of send functions are available.

- FTP send (FTP Server)
- E-mail send (Mail Server)

- TWAIN send (TWAIN Driver)
- FAX send (Other faxes)
- USB Memory send (USB Memory)

1.4.2.2. Security Functions provided by TOE

TOE provides the following security functions. However, cryptographical primitives and entropy in HDD Encryption function and Network Protection Function(entropy only) are provided by the FIPS 140-2 Certified Cryptographic Module in TOE environment.

User Management Function

A function that identifies and authenticates users so that only authorized users can use the TOE. When using the TOE from the Operation Panel and Client PCs, a user will be required to enter his/her login user name and login user password for identification and authentication. The User Management Function includes a User Account Lockout Function, which prohibits the users access for a certain period of time if the number of identification and authentication attempts consecutively result in failure, a function, which protects feedback on input of login user password when performing identification and authentication and a function, which automatically logouts in case no operation has been done for a certain period of time.

Data Access Control Function

A function that restricts access to protected assets so that only authorized users can access to the protected assets inside the TOE.

The following types of Access Control Functions are available.

- Access Control Function to control access to image data
- Access Control Function to control access to job data

Job Authorization Function

A function that restricts usage of the function so that only authorized persons can use basic functions of the TOE .

The following types of Job Authorization are available.

- Copy Job (Copy Function)
- Print Job (Print Function)
- Send Job (Scan to Send Function)
- FAX Send Job (FAX Function)
- FAX Reception Job (FAX Function)
- Storing Job (Box Function)

HDD Encryption Function

A function that encrypts information assets stored in the HDD in order to prevent leakage of

data stored in the HDD inside the TOE.

• Overwrite-Erase Function

A function that does not only logically delete the management information of the image data, but also entirely overwrites and erases the actual data area so that it disables re-usage of the data where image data that was created on the HDD or the Flash Memory during usage of the basic functions of the TOE.

Audit Log Function

A function that records and send to Audit Log server the audit logs of user operations and security-relevant events on the HDD. This function provides the audit trails of TOE use and security-relevant events. Stored audit logs can be accessed only by a device administrator.

Security Management Function

A function that sets security functions of the TOE. This function can be used only by authorized users. This function can be utilized from an Operation Panel and a Client PC. Operations from a Client PC use a web browser.

• Trusted operation

A function that verifies the authenticity of the firmware when updating the firmware of TOE. And a function that verifies the integrity of TSF executable code and TSF data to detect unauthorized alteration of the executable code of the TOE security functions.

Network Protection Function

A function that protects communication paths to prevent leaking and altering of data by eavesdropping of data in transition over the internal network connected to TOE. This function verifies the propriety of the destination to connect to and protects targeted information assets by encryption, when using a Scan to Send Function, a Print Function, a Box Function and a BOX Function from a Client PC (web browser), or a Security Management Function from a Client PC (web browser).

- PSTN Fax-Network Separation
 TOE ensure separation between the PSTN fax line and the Internal Network.
- 1.4.3. Functionality Excluded from the Evaluated Configuration
 - The following features are excluded from this evaluation:
 - Maintenance Interface

1.4.4. Guidance

The guidance comprising the TOE is shown below.

^{© 2021} KYOCERA Document Solutions Inc.

Name	Version
Notice (KYOCERA)	302XD5641002
Notice (Copystar)	302XD5642002
Notice (TA Triumph-Adler/UTAX)	302XD5643002
FAX System 12 Installation Guide	303RK5671101
TASKalfa 3554ci / TASKalfa 2554ci First Steps Quick Guide	302XC5602001
TASKalfa 2554ci / TASKalfa 3554ci / TASKalfa 4054ci /	2XCKDEN000
TASKalfa 5054ci / TASKalfa 6054ci / TASKalfa 7054ci	
Operation Guide	
TASKalfa 2554ci / TASKalfa 3554ci Safety Guide	302XC5622001
FAX System 12 Operation Guide	3RKKDEN300
Data Encryption/Overwrite Operation Guide	3MS2XCKDEN1
Command Center RX User Guide	CCRXKDEN23
TASKalfa 7054ci / TASKalfa 6054ci / TASKalfa 5054ci /	2XCCLKTEN750.2020.02
TASKalfa 4054ci / TASKalfa 3554ci / TASKalfa 2554ci	
Printer Driver User Guide	

Table 1-3Guidance that comprises TOE

2. Conformance Claim

2.1. CC Conformance Claim

The CC conformance claim of this ST and TOE is as follows.

CC version for which this ST and TOE claim conformance:

Common Criteria for Information Technology Security Evaluation Part1: Introduction and general model Version 3.1 Revision 5 Part2: Security functional components Version 3.1 Revision 5 Part3: Security assurance components Version 3.1 Revision 5 Conformance of ST to CC part2: CC part2 Extended Conformance of ST to CC part3: CC part3 Conformant

2.2. PP Conformance Claims

The PP to which this ST and TOE are conformant is as follows.

PP Name/Identification :	Protection Profile for Hardcopy Devices
PP Version :	1.0 dated September 10, 2015
Errata :	Protection Profile for Hardcopy Devices – v1.0 Errata #1, June 2017

2.3. Package Conformance Claims

The ST and TOE does not conform to the packages.

2.4. Conformance Rationale

The ST and TOE satisfy the following conditions required by PP and are "Exact Conformance" as required by PP. Therefore the TOE type is consistent with PP.

• Required Uses :

Printing, Scanning, Copying, Network communications, Administration

Conditionally Mandatory Uses :

Storage and retrieval, Field-Replaceable Nonvolatile Storage

Optional Uses :

Image Overwrite, Purge Data

© 2021 KYOCERA Document Solutions Inc.

3. Security Problem Definitions

This section describes TOE users, Assets, Threats, Organizational Security Policies and Assumptions.

3.1. TOE user

User roles related to the use of the TOE are defined as follows.

Table 3-1 TOE User

Designation		Explanation
U.USER		A person who is authorized to use the TOE.
Us	ser	
	U.NORMAL	A User who is identified and authenticated and do not have
	Normal User	an administrative role.
	U.ADMIN	An Administrator who is identified and authenticated and
	Administrator	have an administrative role.

3.2. Assets

Protected Assets of TOE are User Data, TSF Data.

3.2.1. User Data

User Data is created by and for Users that do not affect the operation of the TSF. The User Data is composed of two types.

Table 3-2 User Data

Designation	User Data type	Definition
D.USER.DOC	User Document	Information contained in a User's Document, in electronic or
	Data	hardcopy form.
D.USER.JOB	User Job Data	Information related to a User's Document or Document Processing
		Job.

3.2.2. TSF Data

TSF Data is created by and for the TOE that might affect the operation of the TSF. The TSF Data is composed of two types.

Table 3-3 TSF Data

Designation	TSF Data type	Definition
D.TSF.PROT	Protected TSF	TSF Data for which alteration by a User who is neither the data
	Data	owner nor in an Administrator role might affect the security of the
		TOE, but for which disclosure is acceptable.
D.TSF.CONF	Confidential TSF	TSF Data for which either disclosure or alteration by a User who is
	Data	neither the data owner nor in an Administrator role might affect
		the security of the TOE.

TSF Data to be targeted by the TOE is shown in Table 3-4.

Designation	TSF Data	Explanation
D.TSF.PROT	Login User Name	User's identification information that is used for the
		User Management Function.
	User Authorization	User's authorization information that is used for the User Management Function. There are authorization such as U. ADMINISTRATOR and U.NORMAL with respect to the TOE.
	Job Authorization Settings	This is to set whether or not the TOE attribute-based execution is authorized. Job authorization settings for the user management function are assigned to each
		user.
	Executable	Attributes that show Copy Function, Print Function,
	Attributes	Scan to Send Function, FAX Function and Box Function of the TOE are excutable.
	Owner Information	Owner Information that targeted assets hold. Login user
		name is assigned to the owner information.
	Number of Retries	Number of retries until user account is locked out. This
	until Locked	information is used for the user management function.
	(User Account	
	Lockout Policy	
	Settings)	

Table 3-4 TSF Data to be targeted by the TOE

	Time duration of rejection before user account is
•	unlocked. This information is used for the user
•	management function.
Settings)	
Lockout List	User list that shows users with their user names who
	are locked out for user management function.
	Release of lockout on per user account basis from the
	list can be instructed by a device administrator.
Auto Logout Time	Time information about automatic termination of login
Setting	session.
Password Policy	Information that is used for setting Password Policy
Settings	such as password length, complexity and validity
	period.
Box Owner	Setting for showing the box owner. Login user name is
	assigned to the owner information.
Box Permission	Setting for sharing documents inside a box with all
	users. When box permission is enabled , all the users
	can access to the box.
Date and Time	Setting information for date and time
Settings	
Network	Setting information for and IPsec encryption
Encryption Setting	communication, which is used for Network Protection
	function.
FAX Forward	Setting for forwarding of received fax data.
Setting	
Send destination	Destination information when sending audit log report
information for	to an administrator.
forwarding Audit	
Log Report	
Login User	Authentication information of users that is required for
Password	user management function.
Audit Log	Log data that are generated by an audit log function.
Encryption Key	Encryption key that is used for HDD encryption
Encryption Rey	Life yption key that is abea for his s end yption
	Auto Logout Time Setting Password Policy Settings Box Owner Box Owner Box Permission Date and Time Settings Date and Time Settings Network Encryption Setting FAX Forward Setting Send destination information for forwarding Audit Log Report Login User Password Audit Log

3.3. Threats to TOE Assets

This section describes threats to assets described in clause 3.2.

Table 3-5 Threats

Threat	Description
T.UNAUTHORIZED_ACCESS	An attacker may access (read, modify, or delete) User
	Document Data or change (modify or delete) User Job Data
	in the TOE through one of the TOE's interfaces.
T.TSF_COMPROMISE	An attacker may gain Unauthorized Access to TSF Data in
	the TOE through one of the TOE's interfaces.
T.TSF_FAILURE	A malfunction of the TSF may cause loss of security if the
	TOE is permitted to operate.
T.UNAUTHORIZED_UPDATE	An attacker may cause the installation of unauthorized
	software on the TOE.
T.NET_COMPROMISE	An attacker may access data in transit or otherwise
	compromise the security of the TOE by monitoring or
	manipulating network communication.

3.4. Organizational Security Policies for the TOE

Name	Definition
P.AUTHORIZATION	Users must be authorized before performing
	Document Processing and administrative
	functions.
P.AUDIT	Security-relevant activities must be audited and
	the log of such actions must be protected and
	transmitted to an External IT Entity.
P.COMMS_PROTECTION	The TOE must be able to identify itself to other
	devices on the LAN.
P.STORAGE_ENCRYPTION	If the TOE stores User Document Data or
	Confidential TSF Data on Field-Replaceable
	Nonvolatile Storage Devices, it will encrypt such
	data on those devices.

Table 3-6 Organizational Security Policies for the TOE

P.KEY_MATERIAL	Cleartext keys, submasks, random numbers, or any other values that contribute to the creation of encryption keys for Field-Replaceable Nonvolatile Storage of User Document Data or Confidential TSF Data must be protected from unauthorized access and must not be stored on that storage device.
P.FAX_FLOW	If the TOE provides a PSTN fax function, it will ensure separation between the PSTN fax line and the LAN.
P.IMAGE_OVERWRITE	Upon completion or cancellation of a Document Processing job, the TOE shall overwrite residual image data from its Field-Replaceable Nonvolatile Storage Devices.
P.PURGE_DATA	The TOE shall provide a function that an authorized administrator can invoke to make all customer-supplied User Data and TSF Data permanently irretrievable from Nonvolatile Storage Devices.

3.5. Assumptions

Table 3-7	Assumptions for the TOE
-----------	-------------------------

Assumption	Definition
A.PHYSICAL	Physical security, commensurate with the value of the
	TOE and the data it stores or processes, is assumed to be
	provided by the environment.
A.NETWORK	The Operational Environment is assumed to protect the
	TOE from direct, public access to its LAN interface.
A.TRUSTED_ADMIN	TOE Administrators are trusted to administer the TOE
	according to site security policies.
A.TRAINED_USERS	Authorized Users are trained to use the TOE according to
	site security policies.

4. Security Objectives

This section describes Security Objectives for TOE, Security Objectives of Operational Environment and Security Objectives Rationale.

4.1. Security Objectives for the TOE

Security Objectives for the TOE is shown in .

Designation	Definition
O.USER_I&A	The TOE shall perform identification and authentication
	of Users for operations that require access control,
	User authorization, or Administrator roles.
O.ACCESS_CONTROL	The TOE shall enforce access controls to protect User
	Data and TSF Data in accordance with security policies.
O.USER_AUTHORIZATION	The TOE shall perform authorization of Users in
	accordance with security policies.
O.ADMIN_ROLES	The TOE shall ensure that only authorized
	Administrators are permitted to perform administrator
	functions.
O.UPDATE_VERIFICATION	The TOE shall provide mechanisms to verify the
	authenticity of software updates.
O.TSF_SELF_TEST	The TOE shall test some subset of its security
	functionality to help ensure that subset is operating
	properly.
O.COMMS_PROTECTION	The TOE shall have the capability to protect LAN
	communications of User Data and TSF Data from
	Unauthorized Access, replay, and source/destination
	spoofing.
O.AUDIT	The TOE shall generate audit data, and be capable of
	sending it to a trusted External IT Entity. Optionally, it
	may store audit data in the TOE.
O.STORAGE_ENCRYPTION	If the TOE stores User Document Data or Confidential
(conditionally mandatory)	TSF Data in Field-Replaceable Nonvolatile Storage
	devices, then the TOE shall encrypt such data on those
	devices.

Table 4-1 Security objectives for the operational environment

Designation	Definition
O.KEY_MATERIAL	The TOE shall protect from unauthorized access any
(conditionally mandatory)	cleartext keys, submasks, random numbers, or other
	values that contribute to the creation of encryption
	keys for storage of User Document Data or Confidential
	TSF Data in Field-Replaceable Nonvolatile Storage
	Devices; The TOE shall ensure that such key material is
	not stored in cleartext on the storage device that uses
	that material.
O.FAX_NET_SEPARATION	If the TOE provides a PSTN fax function, then the TOE
(conditionally mandatory)	shall ensure separation of the PSTN fax telephone line
	and the LAN, by system design or active security
	function.
O.IMAGE_OVERWRITE	Upon completion or cancellation of a Document
(optional)	Processing job, the TOE shall overwrite residual image
	data in its Field-Replaceable Nonvolatile Storage
	Devices.

4.2. Security Objectives for the Operation Environment

Security Objectives for the operational environment is shown in .

Designation	Definition
OE.PHYSICAL_PROTECTION	The Operational Environment shall provide physical
	security, commensurate with the value of the TOE and
	the data it stores or processes.
OE.NETWORK_PROTECTION	The Operational Environment shall provide network
	security to protect the TOE from direct, public access to
	its LAN interface.
OE.ADMIN_TRUST	The TOE Owner shall establish trust that Administrators
	will not use their privileges for malicious purposes.
OE.USER_TRAINING	The TOE Owner shall ensure that Users are aware of
	site security policies and have the competence to
	follow them.

Table 4-2	Security objectives for the operational environment
lable 4-2	Security objectives for the operational environment

Designation	Definition
OE.ADMIN_TRAINING	The TOE Owner shall ensure that Administrators are
	aware of site security policies and have the competence
	to use manufacturer's guidance to correctly configure
	the TOE and protect passwords and keys accordingly.

4.3. Security Objectives rationale

The relation among assumption, threat, and organizational security policy is shown in the table below.

Threat/Policy/Assumption	Rationale
T.UNAUTHORIZED_ACCESS	O.ACCESS_CONTROL restricts access to User Data in
An attacker may access (read, modify, or	the TOE to authorized Users.
delete) User Document Data or change	O.USER_I&A provides the basis for access control.
(modify or delete) User Job Data in the	O.ADMIN_ROLES restricts the ability to authorize
TOE through one of the TOE's interfaces.	Users and set access controls to authorized
	Administrators.
T.TSF_COMPROMISE	O.ACCESS_ CONTROL restricts access to TSF Data in
An attacker may gain Unauthorized	the TOE to authorized Users.
Access to TSF Data in the TOE through one	O.USER_I&A provides the basis for access control.
of the TOE's interfaces.	O.ADMIN_ROLES restricts the ability to authorize
	Users and set access controls to authorized
	Administrators.
T.TSF_FAILURE	O.TSF_SELF_TEST prevents the TOE from operating if
A malfunction of the TSF may cause loss	a malfunction is detected.
of security if the TOE is permitted to	
operate.	
T.UNAUTHORIZED_UPDATE	O.UPDATE_VERIFICATION verifies the authenticity of
An attacker may cause the installation of	software updates.
unauthorized software on the TOE.	
T.NET_COMPROMISE	O.COMMS_PROTECTION protects LAN
An attacker may access data in transit or	communications from sniffing, replay, and man-in-
otherwise compromise the security of the	the-middle attacks.
TOE by monitoring or manipulating	
network communication.	

Table 4-3 Security objectives rationale

Threat/Policy/Assumption	Rationale
P.AUTHORIZATION	O.USER_AUTHORIZATION restricts the ability to
Users must be authorized before	perform Document Processing and administrative
performing Document Processing and	functions to authorized Users.
administrative functions.	O.USER_I&A provides the basis for authorization.
	O.ADMIN_ROLES restricts the ability to authorize
	Users to authorized Administrators.
P.AUDIT	O.AUDIT requires the generation of audit data.
Security-relevant activities must be	O.ACCESS_CONTROL restricts access to audit data in
audited and the log of such actions must	the TOE to authorized Users.
be protected and transmitted to an	O.USER_AUTHORIZATION provides the basis for
External IT Entity.	authorization.
P.COMMS_PROTECTION	O.COMMS_PROTECTION protects LAN
The TOE must be able to identify itself to	communications from man-in-the-middle attacks.
other devices on the LAN.	
P.STORAGE_ENCRYPTION	O.STORAGE_ENCRYPTION protects User Document
(conditionally mandatory)	Data and Confidential TSF Data stored in Field-
If the TOE stores User Document Data or	Replaceable Nonvolatile Storage Devices from
Confidential TSF Data on Field-	exposure if a device has been removed from the TOE
Replaceable Nonvolatile Storage Devices,	and its Operational Environment.
it will encrypt such data on those devices.	
P.KEY_MATERIAL	O.KEY_MATERIAL protects keys and key materials
(conditionally mandatory)	from unauthorized access and ensures that they any
Cleartext keys, submasks, random	key materials are not stored in cleartext on the
numbers, or any other values that	device that uses those materials for its own
contribute to the creation of encryption	encryption.
keys for Field-Replaceable Nonvolatile	
Storage of User Document Data or	
Confidential TSF Data must be protected	
from unauthorized access and must not	
be stored on that storage device.	
P.FAX_FLOW (conditionally mandatory)	O.FAX_NET_SEPARATION requires a separation
If the TOE provides a PSTN fax function, it	between the PSTN fax line and the LAN.
will ensure separation between the PSTN	
fax line and the LAN.	

Threat/Policy/Assumption	Rationale
P.IMAGE_OVERWRITE (optional)	O.IMAGE_OVERWRITE overwrites residual image
Upon completion or cancellation of a	data from Field-Replaceable Nonvolatile Storage
Document Processing job, the TOE shall	Devices after Document Processing jobs are
overwrite residual image data from its	completed or cancelled.
Field-Replaceable Nonvolatile Storage	
Device.	
A.PHYSICAL	OE.PHYSICAL_PROTECTION establishes a protected
Physical security, commensurate with the	physical environment for the TOE.
value of the TOE and the data it stores or	
processes, is assumed to be provided by	
the environment.	
A.NETWORK	OE.NETWORK_PROTECTION establishes a protected
The Operational Environment is assumed	LAN environment for the TOE.
to protect the TOE from direct, public	
access to its LAN interface.	
A.TRUSTED_ADMIN	OE.ADMIN_TRUST establishes responsibility of the
TOE Administrators are trusted to	TOE Owner to have a trusted relationship with
administer the TOE according to site	Administrators.
security policies.	
A.TRAINED_USERS	OE.ADMIN_TRAINING establishes responsibility of
Authorized Users are trained to use the	the TOE Owner to provide appropriate training for
TOE according to site security policies.	Administrators.
	OE.USER_TRAINING establishes responsibility of the
	TOE Owner to provide appropriate training for
	Users.

5. Extended Components Definition

This ST defines components that are extensions to Common Criteria 3.1 Release 3, Part 2. These extended components are defined in the ST but are used in SFR Packages, and therefore, are employed only in TOEs whose STs conform to those SFR Packages.

5.1. FAU_STG_EXT Extended: External Audit Trail Storages

Family behaviour:

This family defines requirements for the TSF to ensure that secure transmission of audit data from TOE to an External IT Entity.

Component leveling:

FAU_STG_EXT.1: Extended: External Audit Trail Storage		1	
---	--	---	--

FAU_STG_EXT.1 External Audit Trail Storage requires the TSF to use a trusted channel implementing a secure protocol.

Management:

The following actions could be considered for the management functions in FMT:

• The TSF shall have the ability to configure the cryptographic functionality.

Audit:

The following actions should be auditable if FAU_GEN Security Audit Data Generation is included in the PP/ST:

• There are no auditable events foreseen.

FAU_STG_EXT.1	Extended: Protected Audit Trail Storage
Hierarchical to:	No other components.
Dependencies:	FAU_GEN.1 Audit data generation, FTP_ITC.1 Inter-TSF trusted channel

FAU_STG_EXT.1.1 The TSF shall be able to transmit the generated audit data to an External IT Entity using a trusted channel according to FTP_ITC.1.

Rationale:

The TSF is required that the transmission of generated audit data to an External IT Entity which relies on a non-TOE audit server for storage and review of audit records. The storage of these audit records and the ability to allow the administrator to review these audit records is provided by the Operational Environment in that case. The Common Criteria does not provide a suitable SFR for the transmission of audit data to an External IT Entity.

This extended component protects the audit records, and it is therefore placed in the FAU class with a single component.

5.2. FCS_CKM_EXT Extended: Cryptographic Key Management

Family behaviour:

This family addresses the management aspects of cryptographic keys. Especially, this extended component is intended for cryptographic key destruction.

Component leveling:

FCS_CKM_EXT.4: Extended: Cryptographic Key Material Destruction		4	
---	--	---	--

FCS_CKM_EXT.4 Cryptographic Key Material Destruction ensures not only keys but also key materials that are no longer needed are destroyed by using an approved method.

Management:

The following actions could be considered for the management functions in FMT:

• There are no management actions foreseen.

Audit:

The following actions should be auditable if FAU_GEN Security Audit Data Generation is included in the PP/ST:

• There are no auditable events foreseen.

FCS_CKM_EXT.4	Extended: Cryptographic Key Material Destruction
Hierarchical to:	No other components.
Dependencies:	[FCS_CKM.1(a) Cryptographic Key Generation (for asymmetric keys), or
	FCS_CKM.1(b) Cryptographic key generation (Symmetric Keys)],
	FCS CKM.4 Cryptographic key destruction

FCS_CKM_EXT.4.1 The TSF shall destroy all plaintext secret and private cryptographic keys and cryptographic critical security parameters when no longer needed.

Rationale:

Cryptographic Key Material Destruction is to ensure the keys and key materials that are no longer needed are destroyed by using an approved method, and the Common Criteria does not provide a suitable SFR for the Cryptographic Key Material Destruction.

This extended component protects the cryptographic key and key materials against exposure, and it is therefore placed in the FCS class with a single component.

5.3. FCS_IPSEC_EXT Extended: IPsec selected

Family behaviour:

This family addresses requirements for protecting communications using IPsec.

Component leveling:

FCS_IPSEC_EXT.1 Extended: IPsec selected		1	
--	--	---	--

FCS_IPSEC_EXT.1 IPsec requires that IPsec be implemented as specified.

Management:

The following actions could be considered for the management functions in FMT:

• There are no management actions foreseen.

Audit:

The following actions should be auditable if FAU_GEN Security Audit Data Generation is included in the PP/ST:

• Failure to establish an IPsec SA.

FCS_IPSEC_EXT.1	Extended: IPsec selected					
Hierarchical to:	No other components.					
Dependencies:	FIA_PSK_EXT.1 Extended: Pre-Shared Key Composition					
	FCS_COP.1(g)	Cryptographic	Operation	(for	keyed-hash	message
	authentication)				

FCS_IPSEC_EXT.1.1 The TSF shall implement the IPsec architecture as specified in RFC 4301.

- **FCS_IPSEC_EXT.1.2** The TSF shall implement [selection: tunnel mode, transport mode].
- **FCS_IPSEC_EXT.1.3** The TSF shall have a nominal, final entry in the SPD that matches anything that is otherwise unmatched, and discards it.
- FCS_IPSEC_EXT.1.4 The TSF shall implement the IPsec protocol ESP as defined by RFC 4303 using [selection: the cryptographic algorithms AES-CBC-128 (as specified by RFC 3602) together with a Secure Hash Algorithm (SHA)-based HMAC, AES-CBC-256 (as specified by RFC 3602) together with a Secure Hash Algorithm (SHA)based HMAC, AES-GCM-128 as specified in RFC 4106, AES-GCM-256 as specified in RFC 4106].
- FCS_IPSEC_EXT.1.5 The TSF shall implement the protocol: [selection: *IKEv1 as defined in RFCs* 2407, 2408, 2409, RFC 4109, [selection: *no other RFCs for extended sequence numbers, RFC 4304 for extended sequence numbers*], and [selection: *no other RFCs for hash functions, RFC 4868 for hash functions*]; *IKEv2 as defined in RFCs* 5996 (with mandatory support for NAT traversal as specified in section 2.23), 4307, and [selection: *no other RFCs for hash functions, RFC 4868 for hash functions*]].
- FCS_IPSEC_EXT.1.6 The TSF shall ensure the encrypted payload in the [selection: *IKEv1, IKEv2*] protocol uses the cryptographic algorithms AES-CBC-128, AES-CBC-256 as specified in RFC 3602 and [selection: *AES-GCM-128, AES-GCM-256 as specified in RFC 5282, no other algorithm*].
- **FCS_IPSEC_EXT.1.7** The TSF shall ensure that IKEv1 Phase 1 exchanges use only main mode.
- FCS_IPSEC_EXT.1.8 The TSF shall ensure that [selection: *IKEv2 SA lifetimes can be established based on* [selection: *number of packets/number of bytes; length of time, where the time values can be limited to: 24 hours for Phase 1 SAs and 8 hours for Phase 2 SAs*]; *IKEv1 SA lifetimes can be established based on* [selection: *number of packets/number of bytes ; length of time, where the time values can be limited to: 24 hours for Phase 2 SAs*]].
- **FCS_IPSEC_EXT.1.9** The TSF shall ensure that all IKE protocols implement DH Groups 14 (2048-bit MODP), and [selection: 24 (2048-bit MODP with 256-bit POS), 19 (256-bit Random ECP), 20 (384-bit Random ECP, 5 (1536-bit MODP)), [assignment: other DH groups that are implemented by the TOE], no other DH groups].
- **FCS_IPSEC_EXT.1.10** The TSF shall ensure that all IKE protocols perform Peer Authentication using the [selection: *RSA, ECDSA*] algorithm and Pre-shared Keys.

Rationale:

IPsec is one of the secure communication protocols, and the Common Criteria does not provide a suitable SFR for the communication protocols using cryptographic algorithms.

This extended component protects the communication data using cryptographic algorithms, and it is therefore placed in the FCS class with a single component.

5.4. FCS_KDF_EXT Extended: Cryptographic Key Derivation

Family behaviour:

This family specifies the means by which an intermediate key is derived from a specified set of submasks.

Component leveling:

FCS_KDF_EXT Cryptographic Key Derivation		1	
--	--	---	--

FCS_KDF_EXT.1 Cryptographic Key Derivation requires the TSF to derive intermediate keys from submasks using the specified hash functions.

Management:

The following actions could be considered for the management functions in FMT:

• There are no management actions foreseen.

Audit:

The following actions should be auditable if FAU_GEN Security Audit Data Generation is included in the PP/ST:

• There are no auditable events foreseen.

FCS_KDF_EXT.1	Extended: Cryptographic Key Derivation					
Hierarchical to:	No other components.					
Dependencies:	authentication)	Cryptographic , 5_RBG_EXT.1 Exte	Operation ended: Crypto	(for ographi	keyed-hash c Operation (Ra	message andom Bit

FCS_KDF_EXT.1.1 The TSF shall accept [selection: a RNG generated submask as specified in FCS_RBG_EXT.1, a conditioned password submask, imported submask] to derive an intermediate key, as defined in [selection: NIST SP 800-108 [selection: KDF in Counter Mode, KDF in Feedback Mode, KDF in Double-Pipeline Iteration Mode], NIST SP 800-132], using the keyed-hash functions specified in FCS_COP.1(h), such that the output is at least of equivalent security strength (in number of bits) to the BEV.

Rationale:

The TSF is required to specify the means by which an intermediate key is derived from a specified set of submasks using the specified hash functions.

This extended component protects the Data Encryption Keys using cryptographic algorithms in the maintained key chains, and it is therefore placed in the FCS class with a single component.

5.5. FCS_KYC_EXT Extended: Cryptographic Operation (Key Chaining)

Family behaviour:

This family specifies the means by which an intermediate key is derived from a specified set of submasks.

1

Component leveling:

FCS_KYC_EXT Key Chaining

FCS_KYC_EXT Key Chaining, requires the TSF to maintain a key chain and specifies the characteristics of that chain.

Management:

The following actions could be considered for the management functions in FMT:

• There are no management actions foreseen.

Audit:

The following actions should be auditable if FAU_GEN Security Audit Data Generation is included in the PP/ST:

• There are no auditable events foreseen.

FCS_KYC_EXT.1	Extended: Key Chaining
Hierarchical to:	No other components.
Dependencies:	[FCS_COP.1(e) Cryptographic operation (Key Wrapping),
	FCS_SMC_EXT.1 Extended: Submask Combining,
	FCS_COP.1(i) Cryptographic operation (Key Transport),
	FCS_KDF_EXT.1 Cryptographic Operation (Key Derivation), and/or
	FCS_COP.1(f) Cryptographic operation (Key Encryption)].

FCS_KYC_EXT.1.1 The TSF shall maintain a key chain of: [selection: one, using a submask as the BEVor DEK; intermediate keys originating from one or more submask(s) to the BEV or DEK using the following method(s): [selection: key wrapping as specified in FCS_COP.1(e), key combining as specified in FCS_SMC_EXT.1, key encryption as specified in FCS_COP.1(f), key derivation as specified in FCS_KDF_EXT.1, key transport as specified in FCS_COP.1(i)]] while maintaining an effective strength of [selection: 128 bits, 256 bits].

Rationale:

Key Chaining ensures that the TSF maintains the key chain, and also specifies the characteristics of that chain. However, the Common Criteria does not provide a suitable SFR for the management of multiple layers of encryption key to protect encrypted data.

This extended component protects the TSF data using cryptographic algorithms, and it is therefore placed in the FCS class with a single component.

5.6. FCS_RBG_EXT Extended: Cryptographic Operation (Random Bit Generation)

Family behaviour:

This family defines requirements for random bit generation to ensure that it is performed in accordance with selected standards and seeded by an entropy source.

FCS_RBG_EXT.1 Extended: Random Bit Generation]	. 1	
---	---	-----	--

FCS_RBG_EXT.1 Random Bit Generation requires random bit generation to be performed in accordance with selected standards and seeded by an entropy source.

Management:

The following actions could be considered for the management functions in FMT:

• There are no management actions foreseen.

Audit:

The following actions should be auditable if FAU_GEN Security Audit Data Generation is included in the PP/ST:

• There are no auditable events foreseen.

FCS_RBG_EXT.1 Extended: Random Bit Generation

Hierarchical to: No other components.

Dependencies: No dependencies.

- **FCS_RBG_EXT.1.1** The TSF shall perform all deterministic random bit generation services in accordance with [selection: *ISO/IEC 18031:2011, NIST SP 800-90A*] using [selection: *Hash_DRBG (any), HMAC_DRBG (any), CTR_DRBG (AES)*].
- **FCS_RBG_EXT.1.2** The deterministic RBG shall be seeded by an entropy source that accumulates entropy from [selection: [assignment: *number of software-based sources*] *software-based noise source(s)*, [assignment: *number of hardware-based sources*] *hardware-based noise source(s)*] with a minimum of [selection: *128 bits, 256 bits*] of entropy at least equal to the greatest security strength, according to ISO/IEC 18031:2011 Table C.1 "Security strength table for hash functions", of the keys and hashes that it will generate.

Rationale:

Random bits/number will be used by the SFRs for key generation and destruction, and the Common Criteria does not provide a suitable SFR for the random bit generation.

This extended component ensures the strength of encryption keys, and it is therefore placed in the FCS class with a single component.

5.7. FDP_DSK_EXT Extended: Protection of Data on Disk

Family behaviour:

This family is to mandate the encryption of all protected data written to the storage.

Component leveling:

FDP_DSK_EXT.1 Extended: Protection of Data on Disk		1
--	--	---

FDP_DSK_EXT.1 Extended: Protection of Data on Disk, requires the TSF to encrypt all the Confidential TSF and User Data stored on the Field-Replaceable Nonvolatile Storage Devices in order to avoid storing these data in plaintext on the devices.

Management:

The following actions could be considered for the management functions in FMT:

• There are no management actions foreseen.

Audit:

The following actions should be auditable if FAU_GEN Security Audit Data Generation is included in the PP/ST:

• There are no auditable events foreseen.

FDP_DSK_EXT.1	Extended: Protection of Data on Disk
Hierarchical to:	No other components.
Dependencies:	FCS_COP.1(d) Cryptographic operation (AES Data Encryption/Decryption)
FDP_DSK_EXT.1.1	The TSF shall [selection: <i>perform encryption in accordance with FCS_COP.1(d),</i> <i>use a self-encrypting Field-Replaceable Nonvolatile Storage Device that is</i> <i>separately CC certified to conform to the FDE EE cPP</i>] such that any Field- Replaceable Nonvolatile Storage Device contains no plaintext User Document

FDP_DSK_EXT.1.2 The TSF shall encrypt all protected data without user intervention.

Rationale:

Extended: Protection of Data on Disk is to specify that encryption of any confidential data without user intervention, and the Common Criteria does not provide a suitable SFR for the Protection of Data on Disk.

This extended component protects the Data on Disk, and it is therefore placed in the FDP class with a single component.

5.8. FDP_FXS_EXT Extended: Fax Separation

Family behaviour:

This family is to mandate the encryption of all protected data written to the storage.

Component leveling:

FDP_FXS_EXT.1 Extended: Fax Separation]	1
--	---	---

FDP_FXS_EXT.1 Fax Separation, requires the fax interface cannot be used to create a network bridge between a PSTN and a LAN to which TOE is connected.

Management:

The following actions could be considered for the management functions in FMT:

There are no management actions foreseen.

Audit:

The following actions should be auditable if FAU_GEN Security Audit Data Generation is included in the PP/ST:

• There are no auditable events foreseen.

FDP_FXS_EXT.1	Extended: Fax Separation
Hierarchical to:	No other components.
Dependencies:	No dependencies.

FDP_FXS_EXT.1.1 The TSF shall prohibit communication via the fax interface, except transmitting or receiving User Data using fax protocols.

Rationale:

Fax Separation is to protect a LAN against attack from PSTN line, and the Common Criteria does not provide a suitable SFR for the Protection of TSF or User Data.

This extended component protects the TSF Data or User Data, and it is therefore placed in the FDP class with a single component.

5.9. FIA_PMG_EXT Extended: Password Management

Family behaviour:

This family defines requirements for the attributes of passwords used by administrative users to ensure that strong passwords and passphrases can be chosen and maintained.

Component leveling:

FIA_PMG_EXT.1 Extended: Password Management		1	
---	--	---	--

FIA_PMG_EXT.1 Password management requires the TSF to support passwords with varying composition requirements, minimum lengths, maximum lifetime, and similarity constraints.

Management:

The following actions could be considered for the management functions in FMT:

• There are no management actions foreseen.

Audit:

The following actions should be auditable if FAU_GEN Security Audit Data Generation is included in the PP/ST:

• There are no auditable events foreseen.

FIA_PMG_EXT.1	Extended: Password management
---------------	-------------------------------

Hierarchical to: No other components.

Dependencies: No dependencies.

- **FIA_PMG_EXT.1.1** The TSF shall provide the following password management capabilities for User passwords:
 - Passwords shall be able to be composed of any combination of upper and lower case letters, numbers, and the following special characters: [selection: "!", "@", "#", "\$", "%", "^", "&", "*", "(", ")", [assignment: other characters]];
 - Minimum password length shall be settable by an Administrator, and have the capability to require passwords of 15 characters or greater.

Rationale:

Password Management is to ensure the strong authentication between the endpoints of communication, and the Common Criteria does not provide a suitable SFR for the Password Management.

This extended component protects the TOE by means of password management, and it is therefore placed in the FIA class with a single component.

5.10. FIA_PSK_EXT Extended: Pre-Shared Key Composition

Family behaviour:

This family defines requirements for the TSF to ensure the ability to use pre-shared keys for IPsec.

Component leveling:

FIA_PSK_EXT.1 Extended: Pre-Shared Key Composition		1	
--	--	---	--

FIA_PSK_EXT.1 Pre-Shared Key Composition, ensures authenticity and access control for updates.

Management:

The following actions could be considered for the management functions in FMT:

• There are no management actions foreseen.

Audit:

The following actions should be auditable if FAU_GEN Security Audit Data Generation is included in the PP/ST:

• There are no auditable events foreseen.

FIA_PSK_EXT.1 Hierarchical to: Dependencies:	Extended: Pre-Shared Key Composition No other components. FCS_RBG_EXT.1 Extended: Cryptographic Operation (Random Bit Generation)
FIA_PSK_EXT.1.1 FIA_PSK_EXT.1.2	 The TSF shall be able to use pre-shared keys for IPsec. The TSF shall be able to accept text-based pre-shared keys that are: 22 characters in length and [selection: [assignment: other supported lengths], no other lengths]; composed of any combination of upper and lower case letters, numbers, and special characters (that include: "!", "@", "#", "\$", "%", "^", "&", "*", "(", and ")").
FIA_PSK_EXT.1.1	The TSF shall condition the text-based pre-shared keys by using [selection: <i>SHA-1, SHA-256, SHA-512,</i> [assignment: <i>method of conditioning text string</i>]] and be able to [selection: <i>use no other pre-shared keys; accept bit-based pre-shared keys; generate bit-based pre-shared keys using the random bit generator specified in FCS_RBG_EXT.1</i>].

Rationale:

Pre-shared Key Composition is to ensure the strong authentication between the endpoints of communications, and the Common Criteria does not provide a suitable SFR for the Pre-shared Key Composition.

This extended component protects the TOE by means of strong authentication, and it is therefore placed in the FIA class with a single component.

5.11. FPT_KYP_EXT Extended: Protection of Key and Key Material

Family behaviour:

This family addresses the requirements for keys and key materials to be protected if and when written to nonvolatile storage.

Component leveling:

FPT_KYP_EXT.1 Protection of Key and Key Material		1	
--	--	---	--

FPT_KYP_EXT.1 Extended: Protection of key and key material, requires the TSF to ensure that no plaintext key or key materials are written to nonvolatile storage.

Management:

The following actions could be considered for the management functions in FMT:

• There are no management actions foreseen.

Audit:

The following actions should be auditable if FAU_GEN Security Audit Data Generation is included in the PP/ST:

• There are no auditable events foreseen.

FPT_KYP_EXT.1	Extended: Protection of Key and Key Material	
Hierarchical to:	No other components.	
Dependencies:	No dependencies.	

FPT_KYP_EXT.1.1 The TSF shall not store plaintext keys that are part of the keychain specified by FCS_KYC_EXT.1 in any Field-Replaceable Nonvolatile Storage Device, and not store any such plaintext key on a device that uses the key for its encryption.

Rationale:

Protection of Key and Key Material is to ensure that no plaintext key or key material are written to nonvolatile storage, and the Common Criteria does not provide a suitable SFR for the protection of key and key material.

This extended component protects the TSF data, and it is therefore placed in the FPT class with a single component.

5.12. FPT_SKP_EXT Extended: Protection of TSF Data

Family behaviour:

This family addresses the requirements for managing and protecting the TSF data, such as cryptographic keys. This is a new family modelled as the FPT Class.

Component leveling:

FPT_SKP_EXT.1 Extended: Protection of TSF Data		1
--	--	---

FPT_SKP_EXT.1 Protection of TSF Data (for reading all symmetric keys), requires preventing symmetric keys from being read by any user or subject. It is the only component of this family.

Management:

The following actions could be considered for the management functions in FMT:

• There are no management actions foreseen.

Audit:

The following actions should be auditable if FAU_GEN Security Audit Data Generation is included in the PP/ST:

• There are no auditable events foreseen.

FPT_SKP_EXT.1	Extended: Protection of TSF Data
Hierarchical to:	No other components.
Dependencies:	No dependencies.

FPT_SKP_EXT.1.1 The TSF shall prevent reading of all pre-shared keys, symmetric keys, and private keys.

Rationale:

Protection of TSF Data is to ensure the pre-shared keys, symmetric keys and private keys are protected securely, and the Common Criteria does not provide a suitable SFR for the protection of such TSF data.

This extended component protects the TOE by means of strong authentication using Pre-shared Key, and it is therefore placed in the FPT class with a single component.

5.13. FPT_TST_EXT Extended: TSF testing

Family behaviour:

This family addresses the requirements for self-testing the TSF for selected correct operation.

Component leveling:

FPT_TST_EXT.1 Extended: TSF testing		1	
-------------------------------------	--	---	--

FPT_TST_EXT.1 TSF testing requires a suite of self-testing to be run during initial start-up in order to demonstrate correct operation of the TSF.

Management:

The following actions could be considered for the management functions in FMT:

• There are no management actions foreseen.

Audit:

The following actions should be auditable if FAU_GEN Security Audit Data Generation is included in the PP/ST:

• There are no auditable events foreseen.

FPT_TST_EXT.1	Extended: TSF testing	
Hierarchical to:	No other components.	
Dependencies:	No dependencies.	

FPT_TST_EXT.1.1 The TSF shall run a suite of self-tests during initial start-up (and power on) to demonstrate the correct operation of the TSF.

Rationale:

TSF testing is to ensure the TSF can be operated correctly, and the Common Criteria does not provide a suitable SFR for the TSF testing. In particular, there is no SFR defined for TSF testing. This extended component protects the TOE, and it is therefore placed in the FPT class with a single component.

5.14. FPT_TUD_EXT Extended: Trusted Update

Family behaviour:

This family defines requirements for the TSF to ensure that only administrators can update the TOE firmware/software, and that such firmware/software is authentic.

Component leveling:

FPT_TUD_EXT.1 Extended: Trusted Update		1	
--	--	---	--

FPT_TUD_EXT.1 Trusted Update, ensures authenticity and access control for updates.

Management:

The following actions could be considered for the management functions in FMT:

• There are no management actions foreseen.

Audit:

The following actions should be auditable if FAU_GEN Security Audit Data Generation is included in the PP/ST:

• There are no auditable events foreseen.

FPT_TUD_EXT.1	Trusted Update				
Hierarchical to:	No other componer	its.			
Dependencies:	[FCS_COP.1(b)	Cryptographic	Operation	(for	signature
	generation/verificat	tion), or			
	FCS_COP.1(c) Crypto	ographic operation (I	Hash Algorithm)]		
FPT_TUD_EXT.1.1	The TSF shall provide authorized administrators the ability to query the				query the
	current version of the TOE firmware/software.				
FPT_TUD_EXT.1.2	The TSF shall provide authorized administrators the ability to initiate updates				
	to TOE firmware/software.				
FPT_TUD_EXT.1.3	3 The TSF shall provide a means to verify firmware/software updates to the TC				to the TOE
	using a digital signature mechanism and [selection: published hash, no othe				n, no other
	functions] prior to i	nstalling those updat	tes.		•

Rationale:

Firmware/software is a form of TSF Data, and the Common Criteria does not provide a suitable SFR for the management of firmware/software. In particular, there is no SFR defined for importing TSF Data.

This extended component protects the TOE, and it is therefore placed in the FPT class with a single component.

6. Security Requirements

This section describes the TOE Security Functional Requirements.

6.1. TOE Security Functional Requirements.

6.1.1. Class FAU: Security Audit

	FAU_GEN.1	Audit data generation (for O.AUDIT)		
		No other components. FPT_STM.1 Reliable time stamps		
FAU_GEN.1.1	The TSF shall be able to generate an audit record of the following auditable events: a) Start-up and shutdown of the audit functions;			
	b) All auditable events for the not specified level of audit; and			
	c) All auditable events specified in Table 6.1, [assignment: <i>other specifically defined auditable events</i>].			
	 [assignment: other specifically defined auditable events] None 			
FAU_GEN.1.2	The TSF shall record within each audit record at least the following information: a) Date and time of the event, type of event, subject identity (if applicable), and the outcome (success or failure) of the event; and			
	functional co	udit event type, based on the auditable event definitions of the omponents included in the PP/ST, additional information specified in assignment: <i>other audit relevant information</i>].		
	[assignment: <i>ot</i> ● None	her audit relevant information]		

Auditable event	Relevant SFR	Additional information
Job completion	FDP_ACF.1	Type of job
Unsuccessful User authentication	FIA_UAU.1	None

Table 6-1 Auditable data requirements

Unsuccessful User identification	FIA_UID.1	None
Use of management functions	FMT_SMF.1	None
Modification to the group of Users that	FMT_SMR.1	None
are part of a role		
Changes to the time	FPT_STM.1	None
Failure to establish session	FTP_ITC.1	Reason for failure
	FTP_TRP.1(a)	
	FTP_TRP.1(b)	

	FAU_GEN.2	User identify association (for O.AUDIT)
		No other components. FAU_GEN.1 Audit data generation FIA_UID.1 Timing of identification
FAU_GEN.2.1	For audit events resulting from actions of identified users, the TSF shall be able to associate each auditable event with the identity of the user that caused the even	
	FAU_STG_EXT.1	Extended: External Audi Trail Storage (for O.AUDIT)
	Hierarchical to:	No other components.

Dependencies: FAU_GEN.1 Audit data generation, FTP_ITC.1 Inter-TSF trusted channel

FAU_STG_EXT.1.1 The TSF shall be able to transmit the generated audit data to an External IT Entity using a trusted channel according to FTP_ITC.1.

6.1.2. Class FCS: Cryptographic Support

FCS_CKM.1(a) Cryptographic Key Generation (for asymmetric keys) (for O.COMMS_PROTECTION)

 Hierarchical to: No other components.
 Dependencies: [FCS_CKM.2 Cryptographic key distribution, or FCS_COP.1(b) Cryptographic operation (for signature generation/verification)]
 FCS_CKM_EXT.4 Extended: Cryptographic Key Material Destruction

FCS_CKM.1.1(a) Refinement: The TSF shall generate asymmetric cryptographic keys used for key establishment in accordance with [selection:

- NIST Special Publication 800-56A, "Recommendation for Pair-Wise Key Establishment Schemes Using Discrete Logarithm Cryptography" for finite fieldbased key establishment schemes;
- NIST Special Publication 800-56A, "Recommendation for Pair-Wise Key Establishment Schemes Using Discrete Logarithm Cryptography" for elliptic curvebased key establishment schemes and implementing "NIST curves" P-256, P-384 and [selection: P-521, no other curves] (as defined in FIPS PUB 186-4, "Digital Signature Standard")
- NIST Special Publication 800-56B, "Recommendation for Pair-Wise Key Establishment Schemes Using Integer Factorization Cryptography" for RSAbased key establishment schemes

] and specified cryptographic key sizes equivalent to, or greater than, a symmetric key strength of 112 bits.

[selection: NIST Special ...]

 NIST Special Publication 800-56B, "Recommendation for Pair-Wise Key Establishment Schemes Using Integer Factorization Cryptography" for RSA-based key establishment schemes;

FCS_CKM.1(b) Cryptographic key generation (Symmetric Keys) (for O.COMMS_PROTECTION, O.STORAGE_ENCRYPTION)

Hierarchical to: No other components.

© 2021 KYOCERA Document Solutions Inc.

Dependencies: [FCS_CKM.2 Cryptographic key distribution, or FCS_COP.1(f) Cryptographic operation (Key Encyption)] FCS_CKM_EXT.4 Extended: Cryptographic Key Material Destruction FCS_RBG_EXT.1 Extended: Cryptographic Operation (Random Bit Generation)

FCS_CKM.1.1(b) Refinement: The TSF shall generate symmetric cryptographic keys using a Random Bit Generator as specified in FCS_RBG_EXT.1 and specified cryptographic key sizes [selection: 128 bit, 256 bit] that meet the following: No Standard.

[selection: 128 bit, 256 bit]

- 128bit
- 256bit

FCS_CKM_EXT.4 Extended: Cryptographic Key Material Destruction	
--	--

(for O.COMMS_PROTECTION, O.STORAGE_ENCRYPTION, O.PURGE_DATA)

Hierarchical to:	No other components.
Dependencies:	[FCS_CKM.1(a) Cryptographic Key Generation (for asymmetric keys),
	or
	FCS_CKM.1(b) Cryptographic key generation (Symmetric Keys)],
	FCS_CKM.4 Cryptographic key destruction

FCS_CKM_EXT.4.1 The TSF shall destroy all plaintext secret and private cryptographic keys and cryptographic critical security parameters when no longer needed.

	FCS_CKM.4	Cryptographic Key Destruction (for O.COMMS_PROTECTION, O.STORAGE_ENCRYPTION, O.PURGE_DATA)
		•
FCS_CKM.4.1	Refinement: The	e TSF shall destroy cryptographic keys in accordance with a specified

cryptographic key destruction method [selection:

- For volatile memory, the destruction shall be executed by [selection: powering off a device, [assignment: other mechanism that ensures keys are destroyed]].
- For nonvolatile storage, the destruction shall be executed by a [selection: single, three or more times] overwrite of key data storage location consisting of [selection: a pseudo random pattern using the TSF's RBG (as specified in FCS_RBG_EXT.1), a static pattern], followed by a [selection: read-verify, none]. If read-verification of the overwritten data fails, the process shall be repeated again;.

] that meets the following: [selection: NIST SP800-88, no standard].

[selection: For volatile memory...]

- For volatile memory, the destruction shall be executed by [selection: powering off a device, [assignment: other mechanism that ensures keys are destroyed]].
- For nonvolatile storage, the destruction shall be executed by a [selection: single, three or more times] overwrite of key data storage location consisting of [selection: a pseudo random pattern using the TSF's RBG (as specified in FCS_RBG_EXT.1), a static pattern], followed by a [selection: read-verify, none]. If read-verification of the overwritten data fails, the process shall be repeated again;.

[selection: *powering off a device*, **[assignment:** *other mechanism that ensures keys are destroyed*]]

powering off a device

[selection: single, three or more times]

single

[selection: a pseudo random pattern using the TSF's RBG (as specified in FCS_RBG_EXT.1), a static pattern]

• a static pattern

[selection: read-verify, none]

• none

[selection: NIST SP800-88, no standard]

no standard

FCS_COP.1(a)Cryptographic operation (Symmetric encryption/decryption)(for O.COMMS_PROTECTION)

Hierarchical to:No other components.Dependencies:[FDP_ITC.1 Import of user data without security attributes, or
FDP_ITC.2 Import of user data with security attributes, or

© 2021 KYOCERA Document Solutions Inc.

FCS_CKM.1(b) Cryptographic key generation (Symmetric Keys)] FCS_CKM_EXT.4 Extended: Cryptographic Key Material Destruction

- FCS_COP.1.1(a) Refinement: The TSF shall perform encryption and decryption in accordance with a specified cryptographic algorithm AES operating in [assignment: one or more modes] and cryptographic key sizes 128-bits and 256-bits that meets the following:
 - FIPS PUB 197, "Advanced Encryption Standard (AES)"
 - [Selection: NIST SP 800-38A, NIST SP 800-38B, NIST SP 800-38C, NIST SP 800-38D]

[assignment: one or more modes]

• CBC

[selection: NIST SP 800-38A, NIST SP 800-38B, NIST SP 800-38C, NIST SP 800-38D]

NIST SP 800-38A

FCS_COP.1(b)	Cryptographic operation (for signature gerenation/verification) (for O.UPDATE_VERIFICATION, O.COMMS_PROTECTION)
	No other components. [FDP_ITC.1 Import of user data without security attributes, or FDP_ITC.2 Import of user data with security attributes, or FCS-CKM.1(a) Cryptographic Key Generation (for asymmetric keys)]
	FCS_CKM_EXT.4 Extended: Cryptographic Key Material Destruction

- **FCS_COP.1.1(b) Refinement:** The TSF shall perform cryptographic signature services in accordance with a [selection:
 - Digital Signature Algorithm (DSA) with key sizes (modulus) of [assignment: 2048 bits or greater],
 - RSA Digital Signature Algorithm (rDSA) with key sizes (modulus) of [assignment: 2048 bits or greater], or
 - Elliptic Curve Digital Signature Algorithm (ECDSA) with key sizes of [assignment: 256 bits or greater]]

that meets the following: [selection:

Case: Digital Signature Algorithm

- FIPS PUB 186-4, "Digital Signature Standard" Case: RSA Digital Signature Algorithm
- FIPS PUB 186-4, "Digital Signature Standard"
- Case: Elliptic Curve Digital Signature Algorithm

FIPS PUB 186-4, "Digital Signature Standard"

- The TSF shall implement "NIST curves" P-256, P384 and [selection: P521, no other curves] (as defined in FIPS PUB 186-4, "Digital Signature Standard").
-].

[selection: Digital Signature ...]

RSA Digital Signature Algorithm (rDSA) with key sizes (modulus) of [assignment: 2048 bits or greater], or

[assignment: 2048 bits or greater]

• 2048 bits

[selection: Case: Digital ...]

FIPS PUB 186-4, "Digital Signature Standard"

FCS_RBG_EXT.1 Extended: Cryptographic Operation (Random Bit Generation) (for O.STORAGE_ENCRYPTION, O.COMMS_PROTECTION)

Hierarchical to:No other components.Dependencies:No dependenceies.

FCS_RBG_EXT.1.1 The TSF shall perform all deterministic random bit generation services in accordance with [selection: ISO/IEC 18031:2011, NIST SP 800-90A] using [selection: Hash_DRBG (any), HMAC_DRBG (any), CTR_DRBG (AES)].

[selection: ISO/IEC 18031:2011, NIST SP 800-90A]
NIST SP 800-90A
[selection: Hash_DRBG (any), HMAC_DRBG (any), CTR_DRBG (AES)]
CTR_DRBG (AES)

FCS_RBG_EXT.1.2 The deterministic RBG shall be seeded by an entropy source that accumulates entropy from [selection: [assignment: number of software-based sources] softwarebased noise source(s), [assignment: number of hardware-based sources] hardwarebased noise source(s)] with a minimum of [selection: 128 bits, 256 bits] of entropy at least equal to the greatest security strength, according to ISO/IEC 18031:2011 Table C.1 "Security strength table for hash functions", of the keys and hashes that it will generate.

[selection: [assignment: number of software-based sources] software-based noise

© 2021 KYOCERA Document Solutions Inc.

source(s), [assignment: number of hardware-based sources] hardware-based noise source(s)] with a minimum of [selection: 128 bits, 256 bits]

- [assignment: number of hardware-based sources] hardware-based noise source(s)] with a minimum of [selection: 128 bits, 256 bits]
- [assignment: number of hardware-based sources]
- . 8
- [selection: 128 bits, 256 bits]
- 256 bit

6.1.3. Class FDP: User Data Protection

	FDP_ACC.1	Subset access control (for O.ACCESS_CONTROL and O.USER_AUTHORIZATION)
		No other components. FDP_ACF.1 Security attribute based access control
FDP_ACC.1.1		e TSF shall enforce the User Data Access Control SFP on subjects, erations among subjects and objects specified in Table 6-2 and Table

FDP_ACF.1 Security attribute based access control (for O.ACCESS_CONTROL and O.USER_AUTHORIZATION)

	No other components. FDP_ACC.1 Subset access control FMT_MSA.3 Static attribute initialisation
FDP_ ACF.1.1	e TSF shall enforce the User Data Access Control SFP to objects based :: subjects, objects, and attributes specified in Table 6-2 and Table 6-

FDP ACF.1.2 Refinement: The TSF shall enforce the following rules to determine if an operation among controlled subjects and controlled objects is allowed: rules governing access among controlled subjects and controlled objects using controlled operations on controlled objects specified in Table 6-2 and Table 6-3.

FDP_ACF.1.3Refinement: The TSF shall explicitly authorise access of subjects to objects based on
the following additional rules: [assignment: rules that do not conflict with the User
Data Access Control SFP, based on security attributes, that explicitly authorise access
of subjects to objects].

[assignment: rules **that do not conflict with the User Data Access Control SFP**, based on security attributes, that explicitly authorise access of subjects to objects]

- None
- FDP_ACF.1.4Refinement: The TSF shall explicitly deny access of subjects to objects based on the
following additional rules: [assignment: rules that do not conflict with the User Data
Access Control SFP, based on security attributes, that explicitly deny access of subjects
to objects].

[assignment: rules that do not conflict with the User Data Access Control SFP, based on security attributes, that explicitly deny access of subjects to objects]

None

		Create	Read	Modify	Delete
	Operation:	Submit a document to be printed	View image or Release printed output	Modify stored document	Delete stored document
Print	Job owner	(note 1)		denied	
	U.ADMIN	denied		denied	
	U.NORMAL		denied	denied	Denied
	Unauthenticated	denied	denied	denied	Denied
	Operation:	Submit a document for scanning	View scanned image	Modify stored image	Delete stored image
Scan	Job owner	(note 2)	denied	denied	
	U.ADMIN	denied	denied	denied	
	U.NORMAL		denied	denied	Denied
	Unauthenticated	denied	denied	denied	Denied
Сору	Operation:	Submit a document for	View scanned image or	Modify stored image	Delete stored image

 Table 6-2
 D.USER.DOC Access Control SFP

		copying	Release		
		., 5	printed copy		
			output		
	Job owner	(note 2)		denied	
	U.ADMIN	denied		denied	
	U.NORMAL		denied	denied	Denied
	Unauthenticated	denied	denied	denied	Denied
	Operation:	Submit a document to send as a fax	View scanned image	Modify stored image	Delete stored image
Fax send	Job owner	(note 2)	denied	denied	
	U.ADMIN	denied	denied	denied	
	U.NORMAL		denied	denied	Denied
	Unauthenticated	denied	denied	denied	Denied
Fax receive	Operation:	Receive a fax and store it	View fax image or Release printed fax output	Modify image of received fax	Delete image of received fax
	Job owner	(note 3)		denied	
	U.ADMIN	(note 4)		denied	
	U.NORMAL	(note 4)	denied	denied	Denied
	Unauthenticated		denied	denied	Denied
Starrage /	Operation:	Store document	Retrieve stored document	Modify stored document	Delete stored document
Storage /	Job owner	(note 1)			
retrieval	U.ADMIN	denied			
	U.NORMAL		denied	denied	Denied
	Unauthenticated	denied	denied	denied	Denied

Table 6-3	D.USER.JOB Access Control SFP
-----------	-------------------------------

		Create	Read	Modify	Delete
	Operation:	Create print job	View print queue / log	Modify print job	Cancel print job
Print	Job owner	(note 1)		denied	
	U.ADMIN	denied		denied	

© 2021 KYOCERA Document Solutions Inc.

	U.NORMAL		denied	denied	Denied
	Unauthenticated	denied	denied	denied	Denied
	Operation:	Create scan job	View scan status / log	Modify scan job	Cancel scan job
	Job owner	(note 2)		denied	
Scan	U.ADMIN	denied		denied	
	U.NORMAL		denied	denied	Denied
	Unauthenticated	denied	denied	denied	Denied
	Operation:	Create copy job	View copy status / log	Modify copy job	Cancel copy job
6	Job owner	(note 2)		denied	
Сору	U.ADMIN	denied		denied	
	U.NORMAL		denied	denied	Denied
	Unauthenticated	denied	denied	denied	Denied
	Operation	Create fax	View fax job	Modify fax	Cancel fax
	Operation:	send job	queue / log	send job	send job
Fax send	Job owner	(note 2)		denied	
Fax Sellu	U.ADMIN	denied		denied	
	U.NORMAL		denied	denied	Denied
	Unauthenticated	denied	denied	denied	Denied
	Operation:	Create fax receive job	View fax receive status / log	Modify fax receive job	Cancel fax receive job
Fax receive	Job owner	(note 3)		denied	
	U.ADMIN	(note 4)		denied	
	U.NORMAL	(note 4)	denied	denied	Denied
	Unauthenticated		denied	denied	Denied
	Operation:	Create storage / retrieval job	View storage / retrieval log	Modify storage / retrieval job	Cancel storage / retrieval job
Storage /	Job owner	(note 1)			
retrieval	U.ADMIN	denied			
	U.NORMAL		denied	denied	Denied
	Unauthenticated	denied	denied	denied	Denied

Note 1: Job Owner is identified by a credential or assigned to an authorized User as part of the process of submitting a print or storage Job. Note 2: Job Owner is assigned to an authorized User as part of the process of initiating

a scan, copy, fax send, or retrieval Job. Note 3: Job Owner of received faxes is assigned by default or configuration. Minimally, ownership of received faxes is assigned to a specific user or U.ADMIN role. Note 4: PSTN faxes are received from outside of the TOE, they are not initiated by Users of the TOE.

6.1.4. Class FIA: Identification and Authentication

	FIA_AFL.1	Authentication failure handling (for O.USER_I&A)
		No other components. FIA_UAU.1 Timing of authentication
FIA_AFL.1.1	administrator c	etect when [selection: [assignment: <i>positive integer number],</i> an onfigurable positive integer within [assignment: <i>range of acceptable</i> essful authentication attempts occur related to [assignment: <i>list of</i> <i>events</i>].
	positive integer an adn acceptable va [assignment: ra 1 to 10 [assignment: <i>lis</i> Consec	nge of acceptable values] <i>t of authentication events</i>] cutive unsuccessful authentication attempts since the last successful on occur related to login user name designated by login from an
		cutive unsuccessful authentication attempts since the last successful on occur related to login user name designated by login from a client PC.
FIA_AFL.1.2		fined number of unsuccessful authentication attempts has been <i>surpassed</i>], the TSF shall [assignment: <i>list of actions</i>].
	[selection: <i>met,</i> ● met [assignment: <i>li</i> :	

^{© 2021} KYOCERA Document Solutions Inc.

• Login from the account is locked out between 1 and 60 minutes and until the time designated by a device administrator that elapse, or until a device administrator releases lock status.

	FIA_ATD.1	User attribute definition (for O.USER_AUTHORIZATION)
		No other components. No dependencies.
FIA_ATD.1.1		aintain the following list of security attributes belonging to individual ent: <i>list of security attributes</i>].
		t of security attributes] ser Name, User Authorization, Job Authorization Setting

FIA_PMG_EXT.1 Extended: Password Management

(for O.USER_I&A)

Hierarchical to: No other components.Dependencies: No dependencies.

- FIA_PMG_EXT.1.1 The TSF shall provide the following password management capabilities for User passwords:
 - Passwords shall be able to be composed of any combination of upper and lower case letters, numbers, and the following special characters: [selection: "!", "@", "#", "\$", "%", "^", "&", "(", ")", [assignment: other characters]];
 - Minimum password length shall be settable by an Administrator, and have the capability to require passwords of 15 characters or greater;

[selection: "!", "@", "#", "\$", "%", "^", "&", "*", "(", ")", [assignment: other characters]]

• "!", "@", "#", "\$", "%", "^", "&", "*", "(", ")" and [assignment: other characters]

[assignment: other characters]

"-", "¥", "[", "]", ":", ";", ",", ",", "/", "'", "/", """, "=", "~", "|", "`", "{", "}", "{", "}", "+", "<", ">", "?",
 "_"

FIA_UAU.1	Timing of authentication	
	(for O.USER_I&A)	

Hierarchical to:No other components.Dependencies:FIA_UID.1 Timing of identification

FIA_UAU.1.1 Refinement: The TSF shall allow [assignment: list of TSF-mediated actions that do not conflict with the User Data Access Control SFP, and do not provide access to D.TSF.CONF, and do not change any TSF data] on behalf of the user to be performed before the user is authenticated.

> [assignment: list of TSF-mediated actions that do not conflict with the User Data Access Control SFP, and do not provide access to D.TSF.CONF, and do not change any TSF data]

- Obtain a device status
- Display a list of job information
- Display counter information
- Receive FAX data
- **FIA_UAU.1.2** The TSF shall require each user to be successfully authenticated before allowing any other TSF-mediated actions on behalf of that user.

	FIA_UAU.7	Protected authentication feedback (for O.USER_I&A)
		No other components. FIA_UAU.1 Timing of authentication
FIA_UAU.7.1	The TSF shall pro authentication i	ovide only [assignment: <i>list of feedback</i>] to the user while the s in progress.

[assignment: *list of feedback*]

• dummy characters (* : asterisk)

FIA_UID.1	Timing of identification	
	(for O.USER_I&A and O.ADMIN_ROLES)	

Hierarchical to:No other components.Dependencies:No dependencies.

FIA_UID.1.1 Refinement: The TSF shall allow [assignment: list of TSF-mediated actions that do not conflict with the User Data Access Control SFP, and do not provide access to D.TSF.CONF, and do not change any TSF data] on behalf of the user to be performed before the user is identified.

> [assignment: *list of TSF-mediated actions* thatdo not conflict with the User Data Access Control SFP, and do not provide access to D.TSF.CONF, and do not change any TSF data]

- Obtain a device status
- Display a list of job information
- Display counter information
- Receive FAX data
- **FIA_UID.1.2** The TSF shall require each user to be successfully identified before allowing any other TSF-mediated actions on behalf of that user.

 FIA_USB.1	User-subject binding (for O.USER_I&A)
	No other components. FIA_ATD.1 User attribute definition
	sociate the following user security attributes with subjects acting on

FIA_USB.1.1 The TSF shall associate the following user security attributes with subjects acting on the behalf of that user: [assignment: *list of user security attributes*].

[assignment: list of user security attributes]

- Login User Name, User Authorization, Job Authorization Setting
- **FIA_USB.1.2** The TSF shall enforce the following rules on the initial association of user security attributes with subjects acting on the behalf of users: [assignment: *rules for the initial association of attributes*].

[assignment: rules for the initial association of attributes]

- None
- **FIA_USB.1.3** The TSF shall enforce the following rules governing changes to the user security attributes associated with subjects acting on the behalf of users: [assignment: *rules for the changing of attributes*].

[assignment: rules for the changing of attributes]

None

6.1.5. Class FMT: Security Management

—	Management of security functions behavior (for O.ADMIN_ROLES)
	No other components. FMT SMR.1 Security roles
	FMT_SMF.1 Specification of Management Functions

FMT_MOF.1.1 Refinement: The TSF shall restrict the ability to [selection: determine the behaviour of, disable, enable, modify the behaviour of] the functions [assignment: list of functions] to U.ADMIN.

[selection: determine the behaviour of, disable, enable, modify the behaviour of]

- modify the behaviour of
- [assignment: list of functions]
- Auditing
- User Authentication
- Storage Data Encryption
- Firmware update

• Trusted Commnunication

FMT_MSA.1	Management of security attributes (for O.ACCESS_CONTROL and O.USER_AUTHORIZATION)
	No other components. [FDP_ACC.1 Subset access control, or FDP_IFC.1 Subset information flow control] FMT_SMR.1 Security roles FMT_SMF.1 Specification of Management Functions

FMT_MSA.1.1 Refinement: The TSF shall enforce the User Data Access Control SFP in Table 6-2 to restrict the ability to [selection: change_default, query, modify, delete, [assignment: other operations]] the security attributes [assignment: list of security attributes] to [assignment: the authorised identified roles].

[selection: change_default, query, modify, delete, [assignment: other operations]]

• Operation(s) as listed in Table 6-4

[assignment: list of security attributes]

• Security Attributes as listed in Table 6-4

[assignment: the authorised identified roles]

• Role as listed in Table 6-4

Table 6-4 N	Management of security attributes
-------------	-----------------------------------

Security Attributes	Operation(s)	Authorised Roles
Box Owner	query, modify	U.ADMINISTRATOR
Box Permission	query, modify	U.ADMINISTRATOR
		U.NORMAL that
		matches a Box
		Owner.
Owner Information	query, modify	U.ADMINISTRATOR

	FMT_MSA.3	Static attribute initialisation (for O.ACCESS_CONTROL and O.USER_AUTHORIZATION)
	Hierarchical to: Dependencies:	No other components. FMT_MSA.1 Management of security attributes FMT_SMR.1 Security roles
FMT_MSA.3.1	provide [selection property]] defau	TSF shall enforce the User Data Access Control SFP in Table 6-2 to on, choose one of: <i>restrictive, permissive, [assignment: other</i> ult values for security attributes that are used to enforce the SFP. se one of: <i>restrictive, permissive, [assignment: other property]</i>]
FMT_MSA.3.2		TSF shall allow the [selection: <i>U.ADMIN, no role</i>] to specify alternative override the default values when an object or information is created.
	FMT_MTD.1	Management of TSF data (for O.ACCESS_CONTROL)
	Hierarchical to: Dependencies:	No other components. FMT_SMR.1 Security roles.

FMT_MTD.1.1 Refinement: The TSF shall restrict the ability to perform the specified operations on the specified TSF Data to the roles specified in Table 6-5, Table 6-6.

FMT_SMF.1 Specification of Management Functions

TSF data	Authorized Roles	Operation
Login User Name	U.ADMIN	modify, delete, create
Login User Password	U.ADMIN	modify, delete, create
User Authorization	U.ADMIN	modify, delete, create
Job Authorization Settings	U.ADMIN	modify, delete, create
Number of Retries until locked	U.ADMIN	modify
(User Account Lockout Policy Settings)		
Lockout Duration	U.ADMIN	modify
(User Account Lockout Policy Settings)		
Lockout List	U.ADMIN	modify
Auto Logout Time Setting	U.ADMIN	modify
Password Policy Settings	U.ADMIN	modify
Date and Time Settings	U.ADMIN	modify
Network Encryption Setting	U.ADMIN	modify
FAX Forward Setting	U.ADMIN	modify
External Audit Log Server transmitting	U.ADMIN	modify
setting		
	Nobody	[assignment: other
Encryption Koy		operations]
Encryption Key		•Any Operations

Table 6-5 Operation of TSF data

Table 6-6 Operation of TSF data

TSF data	Authorized Roles	Operation
Login User Password associated with	U.NORMAL	modify
U.NORMAL		

FMT_SMF.1 Specification of Management Functions (for O.USER_AUTHORIZATION, O.ACCESS_CONTROL, and O.ADMIN_ROLES)

Hierarchical to:No other components.Dependencies:No dependencies.

FMT_SMF.1.1 Refinement: The TSF shall be capable of performing the following management functions: [assignment: *list of management functions provided by the TSF*].

[assignment: list of management functions to be provided by the TSF]

- Functions that manage security attributes (i.e. Box Owner, Box Permission and Owner Information) related to a Box function.
- Functions that manage TSF Data (i.e. Login User Name, Login User Password, User Authorization, Job Authorization Settings, Number of Retries until Locked, Lockout Duration, Auto Logout Time Setting, Password Policy Settings, Date and Time Settings, Network encryption Setting, Fax Forward Setting, Send Destination Information for forwarding Audit Log Report)

FMT_SMR.1	Security roles
	(for O.ACCESS_CONTROL, O.USER_AUTHORIZATION, and O.ADMIN_ROLES)

Hierarchical to: No other components.Dependencies: FIA_UID.1 Timing of identification

FMT_SMR.1.1 Refinement: The TSF shall maintain the roles U.ADMIN, U.NORMAL.

FMT_SMR.1.2 The TSF shall be able to associate users with roles.

6.1.6. Class FPT: TSF Protection

FPT_SKP_EXT.1	Extended: Protection of TSF Data
	(for O.COMMS_PROTECTION)

Hierarchical to:No other components.Dependencies:No dependencies.

FPT_SKP_EXT.1.1 The TSF shall prevent reading of all pre-shared keys, symmetric keys, and private keys.

FPT_STM.1	Reliable time stamps (for O.AUDIT)
	No other components. No dependencies.

FPT_STM.1.1 The TSF shall be able to provide reliable time stamps.

FPT_TST_EXT.1	Extended: TSF testing
	(for O.TSF_SELF_TEST)

Hierarchical to:No other components.Dependencies:No dependencies.

FPT_TST_EXT.1.1 The TSF shall run a suite of self-tests during initial start-up (and power on) to demonstrate the correct operation of the TSF.

FPT_TUD_EXP.1	Extended: Trusted Update (for O. UPDATE_VERIFICATION)
	No other components. FCS_COP.1(b) Cryptographic Operation (for signature generation/verification) FCS_COP.1(c) Cryptographic operation (Hash Algorithm).

- **FPT_TUD_EXT.1.1** The TSF shall provide authorized administrators the ability to query the current version of the TOE firmware/software.
- **FPT_TUD_EXT.1.2** The TSF shall provide authorized administrators the ability to initiate updates to TOE firmware/software.
- FPT_TUD_EXT.1.3 The TSF shall provide a means to verify firmware/software updates to the TOE using a digital signature mechanism and [selection: *published hash, no other functions*] prior to installing those updates.

[selection: *published hash, no other functions*]

• no other functions

6.1.7. Class FTA: TOE Access

	FTA_SSL.3 TSF-initiated termination (for O. USER_I&A)	
	Hierarchical to: No other components. Dependencies: No dependencies.	
FTA_SSL.3.1	The TSF shall terminate an interactive session after a [assignment: <i>time interval of user inactivity</i>].	
	[assignment: time interval of user inactivity]	
	• Operation Panel : No operation after time set by a device administrator	
	elapsed (between 5 seconds and 495 seconds)	
	• Web browser : No operation after 10 minutes elapsed.	
	*There are no interactive session exists with the exception of a operation panel and a	

6.1.8. Class FTP: High Trusted Path/Channel

web browser.

FTP_ITC.1	Inter-TSF trusted channel (for O.COMMS_PROTECTION, O.AUDIT)
Hierarchical	to: No other components.
Dependenci	es: [FCS_IPSEC_EXT.1 Extended: IPsec selected, or
	FCS_TLS_EXT.1 Extended: TLS selected, or
	FCS_SSH_EXT.1 Extended: SSH selected, or
	FCS_HTTPS_EXT.1 Extended: HTTPS selected].
FTP_ITC.1.1 Refinement: The TSF shall use [selection: <i>IPsec, SSH, TLS, TLS/HTTPS</i>] to provide a trusted communication channel between itself and authorized IT entities supporting the following capabilities: [selection: <i>authentication server, [assignment: other</i>]	
•] that is logically distinct from other communication channels and

provides assured identification of its end points and protection of the channel data from **disclosure and detection of modification of the channel data**.

[selection: IPsec, SSH, TLS, TLS/HTTPS]

IPsec

[selection: authentication server, [assignment: other capabilities]]

• [assignment: other capabilities]

[assignment: other capabilities]

- FTP Servr
- SMTP Server
- Audi Log Server

FTP_ITC.1.2 Refinement: The TSF shall permit the TSF, **or the authorized IT entities**, to initiate communication via the trusted channel.

FTP_ITC.1.3 Refinement: The TSF shall initiate communication via the trusted channel for [assignment: *list of services for which the TSF is able to initiate communications*].

[assignment: list of services for which the TSF is able to initiate communications]

- FTP Service
- E-mail Service
- Audit Log Service

FTP_TRP.1(a)	Trusted path (for Administrators) (for O.COMMS_PROTECTION)
	No other components. [FCS_IPSEC_EXT.1 Extended: IPsec selected, or FCS_TLS_EXT.1 Extended: TLS selected, or FCS_SSH_EXT.1 Extended: SSH selected, or FCS_HTTPS_EXT.1 Extended: HTTPS selected].

FTP_TRP.1.1(a) Refinement: The TSF shall use [selection, choose at least one of: IPsec, SSH, TLS, TLS/HTTPS] to provide a trusted communication path between itself and remote administrators that is logically distinct from other communication paths and provides assured identification of its end points and protection of the communicated data from disclosure and detection of modification of the communicated data.

- [selection, choose at least one of: IPsec, SSH, TLS, TLS/HTTPS]
- IPsec
- **FTP_TRP.1.2(a) Refinement:** The TSF shall permit **remote administrators** to initiate communication via the trusted path.

FTP_TRP.1.3(a) Refinement: The TSF shall require the use of the trusted path for initial administrator authentication and all remote administration actions.

	FTP_TRP.1(b)	Trusted path (for Non-administrators) (for O.COMMS_PROTECTION)
	Hierarchical to:	No other components.
	Dependencies:	[FCS_IPSEC_EXT.1 Extended: IPsec selected, or
		FCS_TLS_EXT.1 Extended: TLS selected, or
		FCS_SSH_EXT.1 Extended: SSH selected, or
		FCS_HTTPS_EXT.1 Extended: HTTPS selected].
FTP_TRP.1.1(b) Refinement: The TSF shall use [selection, choose at least one of: IPsec, SSH, TLS, TLS/HTTPS] to provide a trusted communication path between itself and remote		
	U	cally distinct from other communication paths and provides assured its end points and protection of the communicated data from

disclosure and detection of modification of the communicated data.

[selection, choose at least one of: IPsec, SSH, TLS, TLS/HTTPS]

- IPsec
- **FTP_TRP.1.2(b) Refinement:** The TSF shall permit [selection: **the TSF, remote users]** to initiate communication via the trusted path.

[selection: the TSF, remote users]

• remote users

FTP_TRP.1.3(b) Refinement: The TSF shall require the use of the trusted path for initial user authentication and all remote user actions.

^{© 2021} KYOCERA Document Solutions Inc.

< Appendix B.1: Conditionally Mandatory Requirements (Confidential Data on Field-Replaceable Nonvolatile Storage Devices) >

6.1.9. Class FPT: Protection of the TSF

FPT_KYP_EXT.1	Extended: Protection of Key and Key Material
	(for O.KEY_MATERIAL)

Hierarchical to: No other components.Dependencies: No dependencies.

FPT_KYP_EXT.1.1 Refinement: The TSF shall not store plaintext keys that are part of the keychain specified by FCS_KYC_EXT.1 in any Field-Replaceable Nonvolatile Storage Device.

6.1.10. Class FCS: Cryptographic support

FCS_KYC_EXT.1	Extended: Key Chaining (for O.STORAGE_EXCRYPTION)
	No other components. [FCS_COP.1(e) Cryptographic operation (Key Wrapping), FCS_SMC_EXT.1 Extended: Submask Combining, FCS_COP.1(f) Cryptographic operation (Key Encryption), FCS_KDF_EXT.1 Cryptographic Operation (Key Derivation), and/or FCS_COP.1(i) Cryptographic operation (Key Transport)]

FCS_KYC_EXT.1.1: The TSF shall maintain a key chain of: [selection: one, using a submask as the BEV or DEK; intermediate keys originating from one or more submask(s) to the BEV or DEK using the following method(s): [selection: key wrapping as specified in FCS_COP.1(e), key combining as specified in FCS_SMC_EXT.1, key encryption as specified in FCS_COP.1(f), key derivation as specified in FCS_KDF_EXT.1, key transport as specified in FCS_COP.1(i)]] while maintaining an effective strength of [selection: 128 bits, 256 bits].

[selection: one, using a submask as the BEV or DEK; intermediate ...]

 intermediate keys originating from one or more submask(s) to the BEV or DEK using the following method(s): [selection: key wrapping as specified in FCS_COP.1(e), key

combining as specified in FCS_SMC_EXT.1, key encryption as specified in FCS_COP.1(f), key derivation as specified in FCS_KDF_EXT.1, key transport as specified in FCS_COP.1(i)]

[selection: key wrapping as specified in FCS_COP.1(e), key combining as specified in FCS_SMC_EXT.1, key encryption as specified in FCS_COP.1(f), key derivation as specified in FCS_KDF_EXT.1, key transport as specified in FCS_COP.1(i)]

• key derivation as specified in FCS_KDF_EXT.1

[selection: 128 bits, 256 bits]

• 256bit

6.1.11. Class FDP: User data protection

FDP_DSK_EXT.1	1 Extended: Protection of Data on Disk	
	(for O.STORAGE_EXCRYPTION)	

Hierarchical to: No other components.Dependencies: FCS_COP.1(d) Cryptographic operation (AES Data Encryption/Decryption).

FDP_DSK_EXT.1.1: The TSF shall [selection: perform encryption in accordance with FCS_COP.1(d), use a self-encrypting Field-Replaceable Nonvolatile Storage Device that is separately CC certified to conform to the FDE EE cPP], such that any Field-Replaceable Nonvolatile Storage Device contains no plaintext User Document Data and no plaintext Confidential TSF Data.

[selection: perform encryption in accordance with FCS_COP.1(d), use a self-encrypting Field-Replaceable Nonvolatile Storage Device that is separately CC certified to conform to the FDE EE cPP]

• perform encryption in accordance with FCS_COP.1(d)

FDP_DSK_EXT.1.2: The TSF shall encrypt all protected data without user intervention.

FDP_FXS_EXT.1 Extended: Fax separation (for O.FAX_NET_SEPARATION)

© 2021 KYOCERA Document Solutions Inc.

Hierarchical to: No other components.Dependencies: No dependencies.

FDP_FXS_EXT.1.1: The TSF shall prohibit communication via the fax interface, except transmitting or receiving User Data using fax protocols.

< Appendix C: Optional Requirements (C.2 Image Overwrite) >

FDP_RIP.1(a)	Subset residual information protection (for O.IMAGE_OVERWRITE)
	No other components. No dependencies.

FDP_RIP.1.1(a) Refinement: The TSF shall ensure that any previous information content of a resource is made unavailable by overwriting data upon the deallocation of the resource from the following objects: D.USER.DOC.

< Appendix D: Selection-based Requirements (D.1 Confidential Data on Field-Replaceable Nonvolatile Storage Devices) >

6.1.12. Class FCS: Cryptographic support

FCS_COP.1(d)	Cryptographic operation (AES Data Encryption/Decryption) (for O.STORAGE_EXCRYPTION)
Hierarchical to: Dependencies:	No other components. [FDP_ITC.1 Import of user data without security attributes, or FDP_ITC.2 Import of user data with security attributes, or FCS_CKM.1(b) Cryptographic key generation (Symmetric Keys)] FCS_CKM_EXT.4 Extended: Cryptographic Key Material Destruction

FCS_COP.1.1(d): The TSF shall perform data encryption and decryption in accordance with a specified cryptographic algorithm AES used in [selection: CBC, GCM, XTS] mode and cryptographic key sizes [selection: 128 bits, 256 bits] that meet the following: AES as specified in ISO/IEC 18033-3, [selection: CBC as specified in ISO/IEC 10116, GCM as specified in ISO/IEC 19772, and XTS as specified in IEEE 1619].

[selection: CBC, GCM, XTS]

• XTS

[selection: 128 bits, 256 bits]

• 256bit

[selection: CBC as specified in ISO/IEC 10116, GCM as specified in ISO/IEC 19772, and XTS as specified in IEEE 1619]

• XTS as specified in IEEE 1619

< Appendix D: Selection-based Requirements (D.2 Protected Communications) >

6.1.13. Class FCS: Cryptographic support

	Extended: IPsec selected (selected in FTP_ITC.1.1, FTP_TRP.1.1)
Dependencies:	No other components. FPT_ITT.1 Basic internal TSF data transfer protection, FIA_PSK_EXT.1 Extended: Pre-Shared Key Composition FCS_COP.1(g) Cryptographic Operation (for keyed-hash message authentication)

FCS_IPSEC_EXT.1.1: The TSF shall implement the IPsec architecture as specified in RFC 4301.

FCS_IPSEC_EXT.1.2: The TSF shall implement [selection: *tunnel mode, transport mode*].

[selection: tunnel mode, transport mode]

Transport mode

FCS_IPSEC_EXT.1.3: The TSF shall have a nominal, final entry in the SPD that matches anything that is otherwise unmatched, and discards it.

^{© 2021} KYOCERA Document Solutions Inc.

FCS_IPSEC_EXT.1.4: The TSF shall implement the IPsec protocol ESP as defined by RFC 4303 using [selection: the cryptographic algorithms AES-CBC-128 (as specified by RFC 3602) together with a Secure Hash Algorithm (SHA)-based HMAC, AES-CBC-256 (as specified by RFC 3602) together with a Secure Hash Algorithm (SHA)-based HMAC, AES-GCM-128 as specified in RFC 4106, AES-GCM-256 as specified in RFC 4106].

> [selection: the cryptographic algorithms AES-CBC-128 (as specified by RFC 3602) together with a Secure Hash Algorithm (SHA)-based HMAC, AES-CBC-256 (as specified by RFC 3602) together with a Secure Hash Algorithm (SHA)-based HMAC, AES-GCM-128 as specified in RFC 4106, AES-GCM-256 as specified in RFC 4106]

- the cryptographic algorithms AES-CBC-128 (as specified by RFC 3602) together with a Secure Hash Algorithm (SHA)-based HMAC
- AES-CBC-256 (as specified by RFC 3602) together with a Secure Hash Algorithm (SHA)-based HMAC

FCS_IPSEC_EXT.1.5: The TSF shall implement the protocol: [selection: IKEv1, using Main Mode for Phase 1 exchanges, as defined in RFCs 2407, 2408, 2409, RFC 4109, [selection: no other RFCs for extended sequence numbers, RFC 4304 for extended sequence numbers], and [selection: no other RFCs for hash functions, RFC 4868 for hash functions]; IKEv2 as defined in RFCs 5996, [selection: with no support for NAT traversal, with mandatory support for NAT traversal as specified in section 2.23], and [selection: no other RFCs for hash functions, RFC 4868 for hash functions]].

[selection: *IKEv1 as defined...; IKEv2 as defined...*]

• IKEv1 as defined in RFCs 2407, 2408, 2409, RFC 4109, [selection: *no other RFCs for extended sequence numbers, RFC 4304 for extended sequence numbers], and [selection: no other RFCs for hash functions, RFC 4868 for hash functions]*

[selection: no other RFCs for extended sequence numbers, RFC 4304 for extended sequence numbers]

• no other RFCs for extended sequence numbers

[selection: no other RFCs for hash functions, RFC 4868 for hash functions]

• RFC 4868 for hash functions

FCS_IPSEC_EXT.1.6: The TSF shall ensure the encrypted payload in the [selection: IKEv1, IKEv2] protocol uses the cryptographic algorithms AES-CBC-128, AES-CBC-256 as specified in RFC 3602 and [selection: AES-GCM-128, AES-GCM-256 as specified in RFC 5282, no other

algorithm].

[selection: IKEv1, IKEv2]

• IKEv1

[selection: AES-GCM-128, AES-GCM-256 as specified in RFC 5282, no other algorithm]
 no other algorithm

FCS_IPSEC_EXT.1.7: The TSF shall ensure that IKEv1 Phase 1 exchanges use only main mode.

FCS_IPSEC_EXT.1.8: The TSF shall ensure that [selection: *IKEv2 SA lifetimes can be established based on* [selection: *number of packets/number of bytes; length of time, where the time values can be limited to: 24 hours for Phase 1 SAs and 8 hours for Phase 2 SAs*]; *IKEv1 SA lifetimes can be established based on [selection: number of packets/number of bytes ; length of time, where the time values can be limited to: 24 hours for Phase 1 SAs and 8 hours for Phase 2 SAs*]].

[selection: *IKEv2 SA lifetimes can be established based on* [selection: *number of packets/number of bytes; length of time, where the time values can be limited to: 24 hours for Phase 1 SAs and 8 hours for Phase 2 SAs*]; *IKEv1 SA lifetimes can be established based on* [selection: number of packets/number of bytes ; length of time, where the time values can be limited to: 24 hours for Phase 1 SAs and 8 hours for Phase 2 SAs]]

• IKEv1 SA lifetimes can be established based on [selection: number of packets/number of bytes; length of time, where the time values can be limited to: 24 hours for Phase 1 SAs and 8 hours for Phase 2 SAs]

[selection: number of packets/number of bytes ; length of time, where the time values can be limited to: 24 hours for Phase 1 SAs and 8 hours for Phase 2 SAs]

• length of time, where the time values can be limited to: 24 hours for Phase 1 SAs and 8 hours for Phase 2 SAs

FCS_IPSEC_EXT.1.9: The TSF shall ensure that all IKE protocols implement DH Groups 14 (2048-bit MODP), and [selection: 24 (2048-bit MODP with 256-bit POS), 19 (256-bit Random ECP), 20 (384-bit Random ECP, 5 (1536-bit MODP)), [assignment: other DH groups that are implemented by the TOE], no other DH groups].

[selection: 24 (2048-bit MODP with 256-bit POS), 19 (256-bit Random ECP), 20 (384-

bit Random ECP, 5 (1536-bit MODP)), [assignment: other DH groups that are implemented by the TOE], no other DH groups]

- no other DH groups
- **FCS_IPSEC_EXT.1.10:** The TSF shall ensure that all IKE protocols perform Peer Authentication using the [selection: *RSA, ECDSA*] algorithm and Pre-shared Keys.

[selection: *RSA, ECDSA*] • RSA

6.1.14. Class FCS: Cryptographic support

FCS_COP.1(g)	Cryptographic Operation (for keyed-hash message authentication) (selected with FCS_IPSEC_EXT.1.4)
Hierarchical to: Dependencies:	No other components. [FDP_ITC.1 Import of user data without security attributes, or FDP_ITC.2 Import of user data with security attributes, or FCS_CKM.1(b) Cryptographic key generation (Symmetric Keys)] FCS_CKM_EXT.4 Extended: Cryptographic Key Material Destruction
_ (0)	TSF shall perform keyed-hash message authentication in accordance

S_COP.1.1(g) Refinement: The TSF shall perform keyed-hash message authentication in accordance with a specified cryptographic algorithm HMAC-[selection: SHA-1, SHA-224, SHA-256, SHA-384, SHA-512], key size [assignment: key size (in bits) used in HMAC], and message digest sizes [selection: 160, 224, 256, 384, 512] bits that meet the following: FIPS PUB 198-1, "The Keyed-Hash Message Authentication Code, and FIPS PUB 180-3, "Secure Hash Standard."

[selection: SHA-1, SHA-224, SHA-256, SHA-384, SHA-512]

• SHA-1, SHA-256

[assignment: key size (in bits) used in HMAC]

• 160, 256 bit

[selection: *160, 224, 256, 384, 512*] ● 160, 256 6.1.15. Class FIA: Identification and authentication

FIA_PSK_EXT.1	Extended: Pre-Shared Key Composition (selected with FCS_IPSEC_EXT.1.4)
	No other components. FCS_RBG_EXT.1 Extended: Cryptographic Operation (Random Bit Generation)

FIA_PSK_EXT.1.1 The TSF shall be able to use pre-shared keys for IPsec.

FIA_PSK_EXT.1.2 The TSF shall be able to accept text-based pre-shared keys that are:

- 22 characters in length and [selection: [assignment: other supported lengths], no other lengths];
- composed of any combination of upper and lower case letters, numbers, and special characters (that include: "!", "@", "#", "\$", "%", "^", "&", "&", "(", and ")").

[selection: [assignment: other supported lengths], no other lengths]

• [assignment: other supported lengths]

[assignment: other supported lengths]

• 1-128

```
FIA_PSK_EXT.1.3 The TSF shall condition the text-based pre-shared keys by using [selection: SHA-1,
SHA-256, SHA-512, [assignment: method of conditioning text string]] and be able to
[selection: use no other pre-shared keys; accept bit-based pre-shared keys; generate
bit-based pre-shared keys using the random bit generator specified in
FCS_RBG_EXT.1].
```

[selection: SHA-1, SHA-256, SHA-512, [assignment: method of conditioning text string]]

• SHA-1, SHA-256

[assignment: method of conditioning text string]]

none

[selection: use no other pre-shared keys; accept bit-based pre-shared keys; generate bit-based pre-shared keys using the random bit generator specified in FCS_RBG_EXT.1]

• use no other pre-shared keys

< Appendix D: Selection-based Requirements (D.3 Trusted Update) >

6.1.16. Class FCS: Cryptographic support

	FCS_COP.1(c)	Cryptgraphic operation (Hash Algorithm) (selected in FPT_TUD_EXT.1.3, or with FCS_SNI_EXT.1.1)
		No other components. No dependencies.
FCS_COP.1.1(c) R		TSF shall perform cryptographic hashing services in accordance with 1, SHA-256, SHA-384, SHA-512] that meet the following: [ISO/IEC

10118-3:2004].

[selection: SHA-1, SHA-256, SHA-384, SHA-512]

• Listed in Table 6-7

Table 6-7 Crypto	graphic hashing setvices
------------------	--------------------------

Usage	Hashing services
IPsec IKEv1 Authentication algorithm	SHA-1, SHA-256
Key Derivation	SHA-256
Signature verification of firmware	SHA-256

< Appendix D: Selection-based Requirements (D.4 Passphrase-based Key Entry) >

6.1.17. Class FCS: Cryptographic support

FCS_KDF_EXT.1 Extended: Cryptographic Key Derivation (for O. STORAGE_ENCRYPTION)

Hierarchical to: No other components.

Dependencies: FCS_COP.1(h) Cryptographic Operation (for keyed-hash message authentication), [if selected: FCS_RBG_EXT.1 Extended: Cryptographic Operation (Random Bit Generation)]

FCS_KDF_EXT.1.1 The TSF shall accept [selection: a RNG generated submask as specified in FCS_RBG_EXT.1, a conditioned password submask, imported submask] to derive an intermediate key, as defined in [selection: NIST SP 800-108 [selection: KDF in Counter Mode, KDF in Feedback Mode, KDF in Double-Pipeline Iteration Mode], NIST SP 800-132], using the keyed-hash functions specified in FCS_COP.1(h), such that the output is at least of equivalent security strength (in number of bits) to the BEV.

[selection: a RNG generated submask as specified in FCS_RBG_EXT.1, a conditioned password submask, imported submask]

• a RNG generated submask as specified in FCS_RBG_EXT.1

[selection: *NIST SP 800-108* [selection: KDF in Counter Mode, KDF in Feedback Mode, KDF in Double-Pipeline Iteration Mode], NIST SP 800-132]

 NIST SP 800-108 [selection: KDF in Counter Mode, KDF in Feedback Mode, KDF in Double-Pipeline Iteration Mode]

[selection: *KDF in Counter Mode, KDF in Feedback Mode, KDF in Double-Pipeline Iteration Mode*]

• KDF in Feedback Mode

FCS_COP.1(h)	Cryptographic Operation (for keyed-hash message authentication) (selected with FCS_PCC_EXT.1, FCS_KDF_EXT.1.1)
Hierarchical to: Dependencies:	No other components. [FDP_ITC.1 Import of user data without security attributes, or FDP_ITC.2 Import of user data with security attributes, or FCS_CKM.1(b) Cryptographic key generation (Symmetric Keys)] FCS_COP.1(c) Cryptographic operation (Hash Algorithm), FCS_CKM_EXT.4 Extended: Cryptographic Key Material Destruction

FCS_COP.1.1(h) Refinement: The TSF shall perform [keyed-hash message authentication] in

^{© 2021} KYOCERA Document Solutions Inc.

accordance with [selection: HMAC-SHA-1, HMAC-SHA-256, HMAC-SHA-512] and cryptographic key sizes [assignment: *key size (in bits) used in HMAC*] that meet the following: [ISO/IEC 9797-2:2011, Section 7 "MAC Algorithm 2"; ISO/IEC 10118].

[selection: HMAC-SHA-1, HMAC-SHA-256, HMAC-SHA-512]

• HMAC-SHA-256

[assignment: key size (in bits) used in HMAC]

• 256bit

6.2. TOE Security Assurance Requirement

Security Assurance Requirements (SARs) are described in **Table 6-8 TOE Security Assurance Requirements**.

Assurance Class	Assurance Components
ADV: Development	ADV_FSP.1 Basic functional specification
AGD: Guidance documents	AGD_OPE.1 Operational user guidance
	AGD_PRE.1 Preparative procedures
ALC: Life-cycle support	ALC_CMC.1 Labelling of the TOE
	ALC_CMS.1 TOE CM coverage
ASE: Security Target evaluation	ASE_CCL.1 Conformance claims
	ASE_ECD.1 Extended components definition
	ASE_INT.1 ST introduction
	ASE_OBJ.1 Security objectives for the operational environment
	ASE_REQ.1 Stated security requirements
	ASE_SPD.1 Security problem definition
	ASE_TSS.1 TOE summary specification
ATE: Tests	ATE_IND.1 Independent testing – Conformance
AVA: Vulnerability assessment	AVA_VAN.1 Vulnerability survey

Table 6-8 TOE Security Assurance R	equirements
------------------------------------	-------------

6.3. Security Requirements Rationale

6.3.1. Dependency Relationship of the TOE Security Functional RequirementsTable 6-9 shows the dependency relationship of the TOE security functional requirements.

Functional	Dependency	Dependency	Dependencies Not
Requirements	Relationship by PP	Relationship by ST	Satisfied
FAU_GEN.1	FPT_STM.1	FPT_STM.1	N/A
FAU_GEN.2	FAU_GEN.1	FAU_GEN.1	N/A
	FIA_UID.1	FIA_UID.1	
FAU_STG_EXT.1	FAU_GEN.1	FAU_GEN.1	N/A
	FTP_ITC.1	FTP_ITC.1	
FCS_CKM.1(a)	[FCS_COP.1(b)],	[FCS_COP.1(b)],	N/A
	FCS_CKM_EXT.4	FCS_CKM_EXT.4	
FCS_CKM.1(b)	[FCS_COP.1(f)],	FCS_CKM_EXT.4,	N/A
	FCS_CKM_EXT.4,	FCS_RBG_EXT.1	
	FCS_RBG_EXT.1		
FCS_CKM_EXT.4	[FCS_CKM.1(a), or	[FCS_CKM.1(a), or	N/A
	FCS_CKM.1(b)],	FCS_CKM.1(b)],	
	FCS_CKM.4	FCS_CKM.4	
FCS_CKM.4	[FCS_CKM.1(a), or	[FCS_CKM.1(a), or	N/A
	FCS_CKM.1(b)]	FCS_CKM.1(b)]	
FCS_COP.1(a)	[FCS_CKM.1(b)],	[FCS_CKM.1(b)],	N/A
	FCS_CKM_EXT.4	FCS_CKM_EXT.4	
FCS_COP.1(b)	FCS_CKM_EXT.4	FCS_CKM_EXT.4	N/A
FCS_RBG_EXT.1	No dependenceies	No dependenceies	N/A
FDP_ACC.1	FDP_ACF.1	FDP_ACF.1	N/A
FDP_ACF.1	FDP_ACC.1,	FDP_ACC.1,	N/A
	FMT_MSA.3	FMT_MSA.3	
FIA_AFL.1	FIA_UAU.1	FIA_UAU.1	N/A
FIA_ATD.1	No dependencies.	No dependencies.	N/A
FIA_PMG_EXT.1	No dependencies.	No dependencies.	N/A
FIA_UAU.1	FIA_UID.1	FIA_UID.1	N/A
FIA_UAU.7	FIA_UAU.1	FIA_UAU.1	N/A
FIA_UID.1	No dependencies.	No dependencies.	N/A
FIA_USB.1	FIA_ATD.1.	FIA_ATD.1.	N/A
FMT_MOF.1	FMT_SMR.1	FMT_SMR.1	N/A
	FMT_SMF.1	FMT_SMF.1	

 Table 6-9
 The dependency of the TOE Security Functional Requirements

FMT_MSA.1	[FDP ACC.1]	[FDP ACC.1]	N/A
	FMT SMR.1	FMT_SMR.1	N/A
		—	
ENAT NACA 2	FMT_SMF.1	FMT_SMF.1	N1/0
FMT_MSA.3	FMT_MSA.1	FMT_MSA.1	N/A
	FMT_SMR.1	FMT_SMR.1	
FMT_MTD.1	FMT_SMR.1	FMT_SMR.1	N/A
	FMT_SMF.1	FMT_SMF.1	
FMT_SMF.1	No dependencies.	No dependencies.	N/A
FMT_SMR.1	FIA_UID.1	FIA_UID.1	N/A
FPT_SKP_EXT.1	No dependencies.	No dependencies.	N/A
FPT_STM.1	No dependencies.	No dependencies.	N/A
FPT_TST_EXT.1	No dependencies.	No dependencies.	N/A
FPT_TUD_EXP.1	FCS_COP.1(b)	FCS_COP.1(b)	N/A
	FCS_COP.1(c)	FCS_COP.1(c)	
FTA_SSL.3	No dependencies.	No dependencies.	N/A
FTP_ITC.1	[FCS_IPSEC_EXT.1, or	FCS_IPSEC_EXT.1	N/A
	FCS_TLS_EXT.1, or		
	FCS_SSH_EXT.1, or		
	FCS_HTTPS_EXT.1		
FTP_TRP.1(a)	[FCS_IPSEC_EXT.1, or	FCS_IPSEC_EXT.1	N/A
	FCS_TLS_EXT.1, or		
	FCS_SSH_EXT.1, or		
	FCS_HTTPS_EXT.1		
FTP_TRP.1(b)	[FCS_IPSEC_EXT.1, or	FCS_IPSEC_EXT.1	N/A
	FCS_TLS_EXT.1, or		
	FCS_SSH_EXT.1, or		
	FCS_HTTPS_EXT.1		
FPT_KYP_EXT.1	No dependencies.	No dependencies.	N/A
FCS_KYC_EXT.1	[FCS_COP.1(e),	FCS_KDF_EXT.1	N/A
	FCS_SMC_EXT.1,		
	FCS_COP.1(f),		
	FCS_KDF_EXT.1,		
	FCS_COP.1(i)]		
FDP_DSK_EXT.1	FCS_COP.1(d)	FCS_COP.1(d)	N/A
FDP_FXS_EXT.1	No dependencies.	No dependencies.	N/A
FDP_RIP.1(a)	No dependencies.	No dependencies.	N/A
FCS_COP.1(d)	[FCS_CKM.1(b)]	[FCS_CKM.1(b)]	N/A
	FCS_CKM_EXT.4	FCS_CKM_EXT.4	
FCS_IPSEC_EXT.1	FIA_PSK_EXT.1	FIA_PSK_EXT.1	N/A

© 2021 KYOCERA Document Solutions Inc.

	FCS_COP.1(g)	FCS_COP.1(g)	
FCS_COP.1(g)	[FCS_CKM.1(b)]	[FCS_CKM.1(b)]	N/A
	FCS_CKM_EXT.4	FCS_CKM_EXT.4	
FIA_PSK_EXT.1	FCS_RBG_EXT.1	FCS_RBG_EXT.1	N/A
FCS_COP.1(c)	No dependencies.	No dependencies.	N/A
FCS_KDF_EXT.1	FCS_COP.1(h)	FCS_COP.1(h)	N/A
	FCS_RBG_EXT.1	FCS_RBG_EXT.1	
FCS_COP.1(h)	[FCS_CKM.1(b)]	[FCS_CKM.1(b)]	N/A
	FCS_COP.1(c)	FCS_COP.1(c)	
	FCS_CKM_EXT.4	FCS_CKM_EXT.4	

6.3.2. Security Assurance Requirements Rationale

The SAR that this ST insists on completely corresponds with the SAR that PP prescribes.

7. TOE Summary Specification

This section describes the summary specification for the security functions that are provided by the TOE.

Table 7-1 shows the relations between the TOE security functions and security functional requirements

Security Functions	User Management Function	Data Access Control Function	Job Authorization Function	HDD Encryption Function	Overwrite-Erase Function	Audit Log Function	Security Management Function	Trusted operation	Network Protection Function	PSTN Fax-Network Separation
Functional Requirements	ר			-	0	4	0)		2	
FAU_GEN.1										
FAU_GEN.2						 ✓ 				
FAU_STG_EXT.1						\checkmark				
FCS_CKM.1(a)									✓	
FCS_CKM.1(b)				\checkmark					\checkmark	
FCS_CKM_EXT.4				\checkmark					\checkmark	
FCS_CKM.4				\checkmark					\checkmark	
FCS_COP.1(a)									\checkmark	
FCS_COP.1(b)								\checkmark	\checkmark	
FCS_RBG_EXT.1				\checkmark					\checkmark	
FDP_ACC.1		\checkmark	~							
FDP_ACF.1		✓	✓							
FIA_AFL.1	\checkmark									
FIA_ATD.1	\checkmark									
FIA_PMG_EXT.1	\checkmark									
FIA_UAU.1	\checkmark									
FIA_UAU.7	\checkmark									
FIA_UID.1	\checkmark									
FIA_USB.1	\checkmark									
 FMT_MOF.1							✓			
-		1	1		1	1	1	1		

 Table 7-1
 TOE security functions and security functional requirements

© 2021 KYOCERA Document Solutions Inc.

FMT_MSA.1							\checkmark			
 FMT_MSA.3		✓	✓							
FMT_MTD.1							\checkmark			
FMT_SMF.1							✓			
FMT_SMR.1							✓			
FPT_SKP_EXT.1									\checkmark	
FPT_STM.1						✓				
FPT_TST_EXT.1								✓		
FPT_TUD_EXP.1								✓		
FTA_SSL.3	✓									
FTP_ITC.1						✓			✓	
FTP_TRP.1(a)									✓	
FTP_TRP.1(b)									✓	
FPT_KYP_EXT.1				✓						
FCS_KYC_EXT.1				✓						
FDP_DSK_EXT.1				✓						
FDP_FXS_EXT.1										\checkmark
FDP_RIP.1(a)					\checkmark					
FCS_COP.1(d)				✓						
FCS_IPSEC_EXT.1									\checkmark	
FCS_COP.1(g)									\checkmark	
FIA_PSK_EXT.1									\checkmark	
FCS_COP.1(c)				✓				\checkmark	\checkmark	
FCS_KDF_EXT.1				✓						
FCS_COP.1(h)				✓						

7.1. User Management Function

User management function is a function that identifies and authenticates whether persons are authorized users when users intend to operate the TOE from the operation panel or the client PCs. For identification authentication, TOE obtains the login user name and login password from the user, performs identification authentication using the local authentication method, and permits the operation of TOE only to users who are determined to be authorized users as a result of verification.

When the TOE is used from the Operation Panel or a Web browser, the login screen is displayed and a user is required to enter his or her login user name and login password.

When the TOE is accessed from the printer driver or TWAIN driver, the TOE identifies and authenticates if the person is authorized by referring to the login user name and login user

password obtained from a user job.

(1) FIA_AFL.1 Authentication failure handling

When the number of consecutive unsuccessful login attempts from the operation panel or a client PC since the last successful authentication, reaches the threshold, the TOE does not allow the users to access to the accounts (i.e. state changes to lockout condition).

The number of unsuccessful authentication attempts set by the device administrator can be within 1 to 10 times.

After changing to lockout state, If time between 1 and 60 minutes and until the lockout time designated by a device administrator that elapse, or until a device administrator releases lockout state, the TOE is then back to the normal state.

(2) FIA_ATD.1 User attribute definition

The TOE defines and maintains user attributes such as login user name, user authorization and job authorization setting.

(3) FIA_PMG_EXT.1 Password Management

The TOE can set the password of U.USER to a string that is a combination of uppercase and lowercase letters, numbers, and the following special characters:

The U.ADMIN can also set a minimum password length of $0 \sim 64$ characters. Therefore, the TOE can be limited to more than 15 characters by this setting.

(4) FIA_UID.1 Timing of identification

When a user intends to login to the TOE, the TOE verifies if the entered login user name exists in the user information pre-registered in the TOE.

With reception of the device status, the TOE provides information before the user is identified. With a list of user jobs and counter information, the TOE displays the information before the user is identified. With fax data reception, the TOE receives fax data before the user is identified.

(5) FIA_UAU.1 Timing of authentication

When the user is successfully identified by FIA_UID.1, the TOE verifies if the entered login user password matches with one pre-registered in the TOE.

With reception of the device status, the TOE provides information before the user is authenticated. With a list of user jobs and counter information, the TOE displays the information before the user is authenticated. With fax data reception, the TOE receives fax data, before the user is authenticated.

- (6) FIA_UAU.7 Protected authentication feedback The TOE displays login user password entered from the operation panel or a client PC on the login screen, which is masked by dummy characters (*: asterisk).
- (7) FIA_USB.1 User-subject biding The TOE associates user attributes such as login user name, user authorization and job authorization setting with subjects.
- (8) FTA_SSL.3 TSF-initiated termination

The auto-logout is activated if no operation is performed from the operation panel or a web browser for certain period of time.

 IThere are no interactive session exists with the exception of a operation panel and a web browser.

• Operation Panel

After the user logs on to the TOE and if no operation is performed while the auto-logout time set by the device administrator elapses, the auto-logout is activated. The time can be set to 5 to 495 seconds by the device administrator.

Web browser

After the user logs on to the TOE and if no operation is performed for 10 minutes, the auto-logout is activated.

7.2. Data Access Control Function

The data access control function is a function that allows authorized users only to access to image data and job data stored in the TOE using each of the TOE basic function such as copy, scan to send, print, fax and box function.

(1) FDP_ACC.1 Subset access control

FDP_ACF.1 Secuirty attribute based access control The TOE allows authorized users only to access to image data and job data handled by respective basic functions in accordance with the access control rules for users as shown in Table 7-2.

In Table 7-2 Access Control Rules, login user names and owner information of targeted assets need to be matched in order to determine if the jobs are executed by themselves.

Table 7-2 A	Access Control Rules for Data Access Control Functions
-------------	--

Targeted Assets	Operations	Users	Access Control Rules
Image Data	Box Print (Job after print	Normal User	It is allowed for a normal user to

© 2021 KYOCERA Document Solutions Inc.

(Print Function)	request from a printer		access to job image data executed
	driver), Print from a USB		by themselves.
	memory, Delete		
	Delete	Device	It is allowed for a device
		Administrator	administrator to access to all job
			image data.
Image Data	FTP Send, E-mail Send,	Normal User	It is allowed for a normal user to
(Scan to Send	TWAIN Send, Preview		access to job image data executed
Function)	send image, Delete		by themselves.
	Delete	Device	It is allowed for a device
		Administrator	administrator to access to all job
			image data.
Image Data	Copy Print, Copy preview	Normal User	It is allowed for a normal user to
(Copy Function)	image, Delete		access to job image data executed
			by themselves.
	Delete	Device	It is allowed for a device
		Administrator	administrator to access to all job
			image data.
Image Data	FAX Send, Send preview	Normal User	It is allowed for a normal user to
(Fax Send Function)	image, Delete		access to job image data executed
			by themselves.
	Delete	Device	It is allowed for a device
		Administrator	administrator to access to all job
			image data.
Image Data	Box print,	Normal User	It is allowed for a normal user to
(Box Function)	Box preview,		access to image data stored in their
	Box Send,		own box set as an owner or a box
	Move, Join and Delete		permission to be enabled.
	documens inside a box	Device	It is allowed for a device
		Administrator	administrator to access to all job
			image data.
Image Data	Print FAX reception, FAX	Device	It is allowed for a device
(Fax Reception	forward, Delete	Administrator	administrator to access to image
Function)			data stored in FAX box.
Job Data	Job status confirmation,	Normal User	It is allowed for a normal user to
	Edit, Delete		access to job image data executed
			by themselves.
		Device	It is allowed for a device
		Administrator	administrator to access to all job

	image data
	illiage uata.

(2) FMT_MSA.3 Static attribute initialization

The TOE sets default values for image data that is initially generated, and a box. Owner information is created using a login user name of the user who initially creates the image data. Box owner is a device administrator who initially creates the box, and the box permission is disabled.

7.3. Job Authorization Function

The job authorization function is a function that allows authorized users only to use the TOE basic function such as copy, scan to send, print, fax and box function.

(1) FDP_ACC.1 Subset access control

FDP_ACF.1 Security attribute-based access control Table 7-3 shows that the TOE confirms job authorization setting included in user information of a user who is identified and authenticated by user management function, and allows the user to execute a job by using the authorized basic functions only.

Targeted	Users	Access Control Rules
Function		
Сору	Normal User	When executable attributes of targeted functions
Function	Device	are included in job authorization setting of a user,
	Administrator	TOE allows the user to execute a job.
Print	Normal User	When executable attributes of targeted functions
Function	Device	are included in job authorization setting of a user,
	Administrator	TOE allows the user to execute a job.
Scan to	Normal User	When executable attributes of targeted functions
Send	Device	are included in job authorization setting of a user,
Function	Administrator	TOE allows the user to execute a job.
FAX	Normal User	When executable attributes of targeted functions
Function	Device	are included in job authorization setting of a user,
	Administrator	TOE allows the user to execute a job.
Вох	Normal User	When executable attributes of targeted functions
Function	Device	are included in job authorization setting of a user,
	Administrator	TOE allows the user to execute a job.

Table 7-3 Access Control Rules for Job Authorization Function	Table 7-3	Access Control Rules for Job Authorization Function
---	-----------	---

(2) FMT_MSA.3 Static attribute initialization

Table 7-3 shows that the TOE sets default values for job executable attributes that are targeted functions of job authorization setting on a per user basis. When a user is newly added, default values for executable attributes that are included in job authorization setting, have been set for all jobs.

7.4. HDD Encryption Function

Once the basic function of the TOE is executed, image data, job data and TSF data is stored on the HDD. The HDD encryption function is a function that encrypts data and then stores the data on the HDD when storing these data on the HDD.

(1) FCS_CKM.1(b) Cryptographic key generation (Symmetric Keys)
 FCS_KYC_EXT.1 Extended: Key Chaining
 FCS_KDF_EXT.1 Extended: Cryptographic Key Derivation
 FCS_COP.1(c) Cryptgraphic operation (Hash Algorithm)
 FCS_COP.1(h) Cryptographic Operation (for keyed-hash message authentication)
 FPT_KYP_EXT.1 Extended: Protection of Key and Key Material

The TOE generates an encryption key for use in encrypting HDD by key derivation function(KDF) in accordance with NIST SP800-108 by using Cryptographic Module. The encryption key size is 256bits. Encryption key is derived from the Salt and IV and KDK. Salt is obtained a RNG generated submask as specified in FCS_RBG_EXT.1 using Cryptographic Module, and KDK uses a unique value for each Hardware. A unique value for each Hardware is stored within Cryptographic Module and cannot be retrieved or rewritten. KDF uses feedback mode and PRF is HMAC-SHA-256(Use SHA-256 in accordance with FCS_COP.1(c)). The block size is 64 bytes, and the output MAC length is 256 bits.

Encryption algorithms used in KDF are shown in Table 7-4.

Note that key generation is provided by the FIPS 140-2 Certified Cryptographic Module in TOE environment. (CAVP Validation Number : C1892)

Algorithm	Standard	SFR Reference
SHA-256	ISO/IEC 10118-3:2004	FCS_COP.1(c)
HMAC-	ISO/IEC 9797-2:2011, Section 7 "MAC	FCS_COP.1(h)
SHA-256	Algorithm 2"; ISO/IEC 10118	
CTR_DRBG	NIST SP800-90A	FCS_RBG_EXT.1
(AES)		

Table 7-4	Encryption Algorithm for Key Derivation
-----------	---

This encryption key is generated based on a unique value on a per device basis, every time each TOE is powered on, and this encryption key is stored in a volatile memory. Information for encryption key is set only at the start of operation, and is not changed during the operation.

(2) FDP_DSK_EXT.1 Extended: Protection of Data on Disk FCS COP.1(d) Cryptographic operation (AES Data Encryption/Decryption)

When storing data on the HDD, the TOE encrypts the data, using the 256 bits encryption key generated at the time of booting and the AES-XTS encryption algorithm based on ISO/IEC 18033-3, XTS as specified in IEEE 1619, and write into the HDD. When reading out the stored data from the HDD, the TOE decrypts the data, similarly using the 256 bits encryption key generated at the time of booting and the AES-XTS encryption algorithm.

Note that data encryption is provided by the FIPS 140 -2 Certified Cryptographic Module in TOE environment. (CAVP Validation Number : C1933)

(3) FCS_RBG_EXT.1 Extended: Cryptographic Operation (Random Bit Generation)

The random number used in this TOE can collect more than 256bits of entropy by inputting Token to Cryptographic Module.

The random number generation of Cryptographic Module performs processing using CTR_DRBG in accordance with SP800-90A, and includes 1bit of entropy per 1 bit for random number output.

For DRGB random number generation, use the NRGB engine in the Cryptographic Module to set the seed. As the NRBG is configured to generate 1 bit of entropy per 8 'noise' bits and the Conditioning function requires two bits of entropy at its input for each bit of entropy at its output, generating one 256 bits 'full entropy' result requires 256*8*2=4K 'noise' bits. Also, in order to avoid the use of values generated from the same seed, after 256 times 64Kbytes of DRGB random number generation, the automatic generation of random number data by NRGB is executed, and a new value is seeded to the DRGB random number generator by using the random number data.

(4) FCS_CKM.4 Cryptographic Key Destruction FCS_CKM_EXT.4 Extended: Cryptographic Key Material Destruction The encryption key generated to encrypting HDD is stored in the volatile memory. Therefore, this key is deleted when the TOE is turned off. Also, the key material for generating the encryption key is stored on the main board, but is deleted by performing Data Sanitization function upon TOE disposal.

7.5. Overwrite-Erase Function

After process of the respective basic functions is complete, the TOE instructs to delete used image data on the HDD or flash memory. The overwrite-erase function is a function that overwrites the actual image data with meaningless character strings so that it disables re-usage of the data when receiving an instruction for deletion of the stored image data on the HDD.

(1) FDP_RIP.1 Subset residual information protection

The TOE stores the used image data to be overwritten and erased in the specific area on the HDD and flash memory, and then conducts to overwrite and erase by the process of auditing of the specific area. When receiving an instruction for operation of another basic function and so when waiting for the overwrite-erase function to be performed, or when the existence of the used image data is found because of turning off the power during overwrite-erase processing, the overwrite-erase is conducted by the audit process at the time of coming out of the waiting status or at the time of turning on the power.

7.6. Audit Log Function

The audit log function is a function that generates, records and sends to Audit Log server the audit logs when occurring auditable events.

(1) FAU_GEN.1 Audit data generation

The TOE records audit data as listed in Table 7-5, and generates audit logs when auditable events shown in Table 7-5 occur.

Auditable Events	Event name	Outcome
Start-up of the audit functions	Power-on ^{*1}	_
Shutdown of the audit functions	Power-off ^{*1}	_
Job completion	Completion of print job	Success or Failure
	Completion of scan job	Success or Failure
	Completion of copy job	Success or Failure

Table 7-5 Auditable Events and Audit Data

	Completion of fax send job	Success or Failure
	Completion of fax receive job	Success or Failure
	Completion of storage /	Success or Failure
	retrieval job	
Unsuccessful User authentication	Failure of the user	Success or Failure
Unsuccessful User identification	identification and	
	authentication	
Use of management functions	Add user	Success or Failure
	Change password	Success or Failure
	Change login user name	Success
	Delete user	Success
	Change security setting	Success
Modification to the group of Users	Modifying user roles	Success
that are part of a role		
Changes to the time	Changing the Date and Time	Success
Failure to establish session	IPsec Session Establishment	Success or Failure
	Failure	

*1 Start-up and shutdown of the audit functions synchronize power-on and power-off of the TOE, and thus power-on and power-off of the TOE of the event can be substituted.

TOE records the following data in audit events:

- Date and time of the event, Type of event, Identification information of the user (Including the identification information of the user who attempted to login), The outcome of the event (success or failure)
- (2) FAU_GEN.2 User identity association For each auditable event, the TOE associates the user identity information that is a cause, with the audit log.
- (3) FAU_STG_EXT.1 Extended: External Audit Trail Storage

After the recorded audit log data is temporarily held in the TOE, the log file is transmitted according to the external Audit Log Server set by the U.ADMIN.

The maximum number of audit log data temporarily stored in the TOE is 2300 logs. When the maximum number of recorded audit log data becomes full, the oldest audit log data is deleted and new audit log data can be stored.

(4) FTP_ITC.1 Inter-TSF trusted channel When the TOE communicates with each type of servers that are trusted IT products, communication starts between them via a trusted channel. This communication can start from the TOE. The following functions are provided.

• Send to audit log function

The TOE provides trusted channel communications listed below.

Table 7-6	Trusted channel communications provided by the TOE
-----------	--

Destination	Protocols	Encryption algorithm
Audit log Server	IPsec with ESP	3DES(168 bits), AES(128 bits, 192 bits, 256 bits)

(5) FPT_STM.1 Reliable time stamps

The TOE has a system clock inside itself and allows device administrators only to change the time setting of the TOE. The TOE records a date and time of the event with the system clock when auditable events occur. The TOE provides a highly reliable time stamp by recording the time stamps on audit records without delay when the time is recorded by the system clock inside the TOE.

7.7. Security Management Function

Security management function is a function that allows authorized users only to edit user information, set the TOE security functions and manage. The Security management function can be performed from the Operation Panel and Client PCs. Web browser is used for operation from Client PCs.

- (1) FMT_MOF.1 Management of security functions behavior
 - TOE allows device administrators only to change setting the following management functions:
 - Auditing
 - User Management
 - Storage Data Encrypiton
 - Firmware update
 - Trusted Commnication
- (2) FMT_MSA.1 Management of security attributes

The TOE allows device administrators only to use box functions for all boxes as shown below.

- Read and modify a box owner
- Read and modify a box permission

Whereas, the TOE allows device administrators only to use box functions for documents as shown below.

• Read and modify document owner information

Normal users are allowed to perform the following operation on the self owner boxes.

- Read and modify a box permission
- (3) FMT_MTD.1 Management of TSF Data

The TOE provides device administrators only with the operation listed in Table 7-7 on TSF data listed in Table 7-7.

TSF Data	Authorized Operation
Register user information	Edit,
(Login user name, login user password, user	Delete,
authorization, job authorization settings)	Newly create
User account lockout policy settings	Modify
(number of retries until locked, lockout duration)	
Lockout list	Modify
Auto logout time setting	Modify
Password policy settings	Modify
Date and time settings	Modify
Network Encryption Setting	Modify
FAX forward setting	Modify
External Audit Log Server transmitting setting	Modify

Table 7-7 Operation of TSF Data by Device Administrators

The TOE provides normal users with the operation listed in Table 7-8 on TSF data listed in Table 7-8.

Table 7-8	Operaion of TSF Data by Normal Users
-----------	---

TSF Data	Authorized Operation
Edit user information	Edit
(Login user password associated to the users)	

(4) FMT_SMR.1 Security roles

The TOE maintains the user authorizations of device administrators and normal users, and associates users to the user authorizations.

(5) FMT_SMF.1 Specification of management function The TOE provides management function of security attributes for box functions as mentioned in (1), and security management function shown in Table 7-7 and Table 7-8 on TSF data shown in Table 7-7 and Table 7-8.

7.8. Trusted operation

In Trusted operation, a firmware version check function and a function for permitting firmware update are provided to the administrators, and a function for executing the following self-test at the start-up of TOE is provided.

(1) FPT_TUD_EXT.1 Extended: Trusted Update
 FCS_COP.1(b) Cryptographic operation (for signature generation/verification)
 FCS_COP.1(c) Cryptographic operation (Hash Algorithm)

TOE provides administrators with the ability to check firmware versions. The administrator can confirm the firmware version on the device information screen of the operation panel or the web browser.

TOE also provides the ability to allow administrators to update firmware. Firmware updates are only possible when the administrator has successfully authenticated the identity and is logged in. When executing the firmware update, TOE verifies firmware data by using signature verification according to FCS_COP.1(b) and hash calculation according to FCS_COP.1(c) from digital signature attached to firmware data. It conforms to the RSA Digital Signature Algorithm (rDSA) 2048bit, FIPS PUB 186-4, "Digital Signature Standard" for signature verification and uses SHA-256 for the hash algorithm. The firmware update processing is executed only when it is determined that there is no problem as a result of the verification. If the verification of the digital signature fails, the TOE displays an error on the operation panel and aborts the update process.

(2) FPT_TST_EXT.1 Extended: TSF Testing

The TOE performs the following self-test at the TOE start-up.

- Execution the cryptgrachic module selftest
- Check the integrity of executable module of the security function

At the TOE start-up, the TOE performs a self-test of the cryptographic module. In this self-test, a health test of the DRBG and a normal operation test of the encryption function are performed. Also, the TOE also checks the integrity of the executable module of the security function.

In case abnormal operation is found by check at the TOE start-up, the users are notified of this abnormal status by displaying it on the Operation Panel of the TOE. If no abnormal item is found on the Operation Panel, the users assume the TOE correctly operates and so the users

can use the TOE.

7.9. Network Protection Function

The network protection function is a function that encrypts all data in transit over the network between the TOE and trusted IT product and prevents unauthorized alteration and disclosure.

(6) FPT_SKP_EXT.1 Extended: Protection of TSF Data

TOE stores all pre-shared keys, symmetric keys, and private keys used in the network protection function in NAND or volatile memory. NAND and volatile memory are soldered to the main board, are not removable, and do not provide an interface for all users. In addition, data in the volatile memory is erased when the power supply is turned off.

(7) FCS_CKM.1(a) Cryptographic key generation (for asymmetric keys)

TOE generates RSA-based keys in a manner compliance with NIST SP800-56B in generating asymmetric keys for use in network protection functions.

(8) FCS_CKM.1(b) Cryptographic key generation (Symmetric Keys)

FCS_COP.1(a) Cryptographic operation (Symmetric encryption/decryption)

TOE encrypts communication using 128bit and 256bit AES-CBC as the encryption algorithm used in the network protection function. To generate 128bit and 256bit target encryption keys, random number generation processing according to FCS_RBG_EXT.1 is performed.

(9) FCS_CKM.4 Cryptographic Key Destruction

FCS_CKM_EXT.4 Extended: Cryptographic Key Material Destruction

The TOE stores the session key used by the network protection function in the volatile memory. The data of the volatile memory is erased when the power supply is turned off.

(10) FTP_ITC.1 Inter-TSF trusted channel

When the TOE communicates with each type of servers that are trusted IT products, communication starts between them via a trusted channel. This communication can start from the TOE. The following functions are provided.

- Scan to send function
- Box function (Send Function)

The TOE provides trusted channel communications listed below.

Destination	Protocols	Encryption algorithm
Mail Server	IPsec with ESP	3DES(168 bits), AES(128 bits, 192 bits, 256 bits)
FTP Server	IPsec with ESP	3DES(168 bits), AES(128 bits, 192 bits, 256 bits)

Table 7-9 Trusted channel communications provided by the TOE

(11) FTP_TRP.1(a) Trusted path (for Administrators)

FTP_TRP.1(b) Trusted path (for Non-administrators)

When the TOE communicates with each type of Client PC that are trusted IT products, communication starts between them via a trusted channel. This communication can start from either of the TOE or the trusted IT product. The following functions are provided.

- Print function
- Operation of a box function from a client PC (web browser)
- Operation of security management function from a client PC (web browser) However, use of print function for a direct connection with the TOE is exception.

The TOE provides trusted channel communications listed below.

Destination	Protocols	Encryption algorithm
Client PC	IPsec with ESP	3DES(168 bits), AES(128 bits, 192 bits, 256 bits)

(12) FCS_IPSEC_EXT.1 Extended: IPsec selected

FIA_PSK_EXT.1 Extended: Pre-Shared Key Composition

FCS_COP.1(g) Cryptographic operation (for keyed-hash messege authetication)

FCS_COP.1(b) Cryptographic operation (for signature generation/verification)

FCS_COP.1(c) Cryptographic operation (Hash Algorithm)

IPSec with ESP is required for network datagram exchanges with Mail Server/FTP Server/Audit log server and Client PC. IPSec provide confidentiality, integrity and authentication of the endpoints. Supported encryption options for is AES. SHA-2 is supported for MACs.

ISAKMP and IKEv1 are used to establish the Security Association (SA) and keys for the IPSec exchanges. Diffie-Hellman is used for IKEv1 Key Derivation Function as specified in RFC2409, using Oakley Groups 14. In the ISAKMP exchange, a pre-shared keys is configured by administrators and validated between endpoints.

The key size specified in the SA exchange is 128 or 256 bits and the encryption algorithm is

AES-CBC and the Hash Authentication Algorithm may be SHA-1, SHA-256 (as configured by administrators).

Keys generated for the IKEv1 exchanges are performed per RFC2409. If an incoming IP datagram does not use IPSec with ESP, the datagram is discarded. All keys are held in memory and is only valid with the corresponding SA. Once the SA is terminated the key cannot be used. The TOE can be configured as IPsec security policy database(SPD) to accept or not(Allowed or Denied) communications from networks other than those specified in the IPsec policy. Allowed is set, communication from networks other than those specified in the IPsec rule settings is also accepted. Denied is set, the packet is discarded without accepting communications from networks other than those specified in the IPsec rule settings from networks other than those specified in the IPsec rule settings is also accepted. Denied is set, the packet is discarded without accepting communications from networks other than those specified in the IPsec rule settings from networks other than those specified in the IPsec rule settings from networks other than those specified in the IPsec rule settings from networks other than those specified in the IPsec rule settings from networks other than those specified in the IPsec rule settings.

Note that random number generation based on FCS_RBG_EXT.1 in key generation is provided by FIPS 140-2 certified cryptographic modules in TOE environment. (CAVP Validation Number : C1892)

The IPsec protocol used by TOE is as follows. Note that device administrators can select an item having multiple selections, and only the administrator can set or change this selection.

- Encapsulation Settings: Transport mode
- Security Protocol: ESP
- Cryptographic algorithms: AES-CBC-128, AES-CBC-256
- Authentication algorithms: HMAC-SHA-1, HMAC-SHA-256
- Key exchange: IKEv1
- IKEv1 algorithms: AES-CBC-128, AES-CBC-256
- IKEv1 mode: Main Mode
- IKEv1 SA lifetimes(phase1): 1,800 86,400 seconds
- IKEv1 SA lifetimes(phase2): 1,800 86,400 seconds
- Diffie-Hellman Group: DH Group 14
- Peer Authentication: RSA, Pre-shared Keys
- Authentication method: Pre-shared Keys
- Pre-shared Keys: 1-128 length and ASCII charactoers
- Authentication algorithms: SHA-1, SHA-256

7.10. PSTN Fax-Network Separation

TOE ensure separation between the PSTN fax line and the Internal Network.

(1) FDP_FXS_EXT.1 Extended: Fax separation

The TOE has a fax modem function, but provides only fax transmission and fax reception functions over the PSTN.

Since only the ITU-T G3 protocol is supported as a fax interface, only transmission and reception using the fax protocol are accepted. Since a data modem function is not provided, data communication commands from the outside are not accepted. Thus, the TOE cannot be illegally accessed from the PSTN, and the TOE cannot be bridge-connected to the internal network.

7.11. Deviations From Allowed Cryptographic Standards

The following deviations from the Allowed Cryptographic Standards in 188 Scheme Crypto Policy are noted:

- 1. Hashing: SHA-1 is supported for backward compatibility with remote systems.
- 2. Block cipher: AES-XTS is supported for storage encryption.

8. Acronyms and Terminology

8.1. Definition of terms

The definitions of the terms used in this ST are indicated in Table 8-1.

Terms	Definitions
FAX System 12	This is provided as an optional product of MFP to use fax
	function. FAX function can be used by installing FAX board
	separately on MFP.
TWAIN	This function is to read image from scanner and send the image
	to a client PC. The term, "TWAIN" indicates the API
	specification.
FAX Data Reception	It indicates an action that includes reception of incoming FAX
	data to TOE. (the process such as printing and forwarding of data
	is not included.)
Job	This is the operation processing unit to perform copy function,
	print function, scan to send function, fax function and document
	box function of TOE.
Job Data	This data is generated when normal users use copy function,
	scan to send function, print function, FAX function and box
	function to execute jobs.
	The job data is waiting in a job queue for execution. This data
	is deleted, once job is complete.
Job Information	It indicates information that job holds. It mainly indicates jobs
	in operation. However, it also indicates histories of execution
	results.
A list of Job	One that list job information.
Information	
Job Status	This is to confirm on detailed information about job data.
Confirmation	
Box Information	Information that is stored in an area, called "box" when using
	box function. For example, box name, box number, box size etc.
	Security attributes such as box owner and box permission are
	also included in this information.
Edit	An operation that modifies data registered by users, such as user
	information and box information.
Move	It is to move document stored in a box to another box.

Table 8-1 Definitions of terms used in this ST

^{© 2021} KYOCERA Document Solutions Inc.

Join	It is to join multiple documents stored in a box, and create a new
	joined document. Original documents remain.
Preview Send Image	This is one of scan to send function and FAX function operation.
	A function that displays image preview read from a scanner of
	TOE for sending on the operation panel.
Preview Copy Image	This is one of copy function operation.
	A function that displays image preview read from a scanner of
	TOE for copying on the operation panel .
Box Preview	This is one of box function operation.
	It is to display the preview of the document stored in a box on
	the operation screen.
Device Status	Information that shows TOE status. Remaining toner volume,
	papers and mechanical errors are displayed.
Counter Information	Information about counting jobs performed by TOE. When print
	function performs, print counter increases. When scan to send
	function performs, send counter increases.
Image Data	It indicates the image information that is processed inside the
J. J	MFP when TOE normal users use copy function, scan to send
	function, print function, FAX function and box function.
Client PC	It indicates the computers that connect to the network, and
	utilize the TOE services (functions) of the TOEs that are
	connected to the network.
FIPS PUB 180-4	This is an algorithm about a hash function, which is
	standardized by the NIST, U.S. (National Institute of Standards
	and Technology).
FIPS PUB 197	This is an algorithm about the common cryptographic key,
	which is standardized by the NIST, U.S. (National Institute of
	Standards and Technology). Also, this is called "AES".
Management Area	An area within the image data where management information
	for that data is recorded. A logical deletion of image data
	means making this area unrecognizable.
Actual Data Area	An area within the image data where data composing the
	actual image is recorded. When image data is logically
	deleted, this area will remain. This remaining area will be
	called "residue area".

Overwrite-Erase	This is to overwrite on the actual image data area with meaningless character strings when receiving an instruction for deletion of the stored image data in the HDD, and to delete the management information of the image data after the actual data area is completely erased. Thus it disables re-usage of the data.
Operation Panel	This is installed on the uppermost part of the MFP, and is constituted by a liquid crystal panel. It is an external interface, and users can utilize the TOE via this operation panel.
Submask	A submask is a sequence of bits generated and stored in several ways.

8.2. Definition of acronyms

The definitions of the acronyms used in this ST are indicated in Table 8-2.

Acronyms	Definitions
Α.	assumption (when used in hierarchical naming)
ADMIN.	administrator (when used in hierarchical naming)
AES	Advanced Encryption Standard
ALT	alteration
BEV	Border Encryption Value
СС	Common Criteria
CONF.	confidential (when used in hierarchical naming)
СРҮ	сору
D.	data (when used in hierarchical naming)
DIS	disclosure
DOC.	document (when used in hierarchical naming)
DSR	document storage and retrieval
EAL	Evaluation Assurance Level
F.	Function (when used in hierarchical naming)
FAX	facsimile
FUNC.	function (when used in hierarchical naming)
HCD	Hardcopy Device
HDD	Hard Disk Drive
IT	information technology

Table 8-2	Definitions of acronyms used in this ST
-----------	---

MFP	Multi Functional Printer
NCU	Network Control Unit
NVS	nonvolatile storage
0.	Security Objective (of the TOE) (when used in hierarchical
	naming)
OE.	Security Objective (of the operational environment) (when
	used in hierarchical naming)
OSP	organizational security policy
P.	organizational security policy (when used in hierarchical
1.	naming)
РР	Protection Profile
PROT.	protected (when used in hierarchical naming)
PRT	print
SAR	Security Assurance Requirement
SCN	scan
SFP	Security Function Policy
SFR	Security Functional Requirement
SMI	Shared-medium Interface
SSD	Solid State Drive
ST	Security target
Т.	threat (when used in hierarchical naming)
TOE	Target of Evaluation
TSF	TOE security functionality
U.	user (when used in hierarchical naming)
USB	Universal Serial Bus

(The final page)